

Financial Aid 2022-2023 Annual Report

#### **TABLE OF CONTENTS**

- 3 2022-2023 Quick Facts
- 4 5-Year Historical Summary

#### **UNIVERSITY-WIDE SUMMARIES**

- 6 Undergraduate & Graduate Consolidated Summary
- 7 Undergraduate Summary
- 8 Graduate Summary

#### **UNDERGRADUATE - SUMMARY BY LOCATION**

- 10 Camden
- 11 Newark
- 12 New Brunswick
- 13 Rutgers Biomedical & Health Sciences

#### **GRADUATE - SUMMARY BY LOCATION**

- 15 Camden
- 16 Newark
- 17 New Brunswick
- 18 Rutgers Biomedical & Health Sciences

#### **DETAIL REPORTS BY SCHOOL**

- 19 Camden Undergraduate
- 24 Camden Graduate
- 29 Newark Undergraduate
- 35 Newark Graduate
- 41 New Brunswick Undergraduate
- 49 New Brunswick Graduate
- 58 Rutgers Biomedical & Health Sciences Undergraduate
- 62 Rutgers Biomedical & Health Sciences Graduate

**SOURCES**: The data displayed in this report were extracted from the Oracle Student Financial Planning, Financial Aid Management System (FAMSand Banner system, which are used to process financial aid awards throughout the university. Student work study and remission data were provided from the payroll system and the Office of Student Accounting Services, respectively.


## **2022-2023 Quick Facts**

Summary	Undergraduate	Graduate	Total
Total Aid Disbursed	\$652,496,537	\$399,805,231	\$1,052,301,768
Average Award	\$17,158	\$28,349	\$20,185
Total Fall 2022 Enrollment	48,040	19,580	67,620
Total Fall Aid Recipients	36,273	13,671	49,944
Percentage of Students Who Received Aid	75.5%	69.8%	73.9%
Camden	Undergraduate	Graduate	Total
Total Aid Disbursed	\$72,742,957	\$38,366,171	\$111,109,128
Average Award	\$17,258	\$22,742	\$18,826
Total Fall 2022 Enrollment	4,185	1,781	5,966
Total Fall Aid Recipients	4,008	1,611	5,619
Percentage of Students Who Received Aid	95.8%	90.5%	94.2%
Newark	Undergraduate	Graduate	Total
Total Aid Disbursed	\$109,960,790	\$61,062,930	\$171,023,720
Average Award	\$16,154	\$24,031	\$18,295
Total Fall 2022 Enrollment	7,511	3,506	11,017
Total Fall Aid Recipients	6,551	2,449	9,000
Percentage of Students Who Received Aid	87.2%	69.9%	81.7%
New Brunswick	Undergraduate	Graduate	Total
Total Aid Disbursed	\$441,093,464	\$152,607,341	\$593,700,805
Average Award	\$17,426	\$22,828	\$18,555
Total Fall 2022 Enrollment	34,141	9,709	43,850
Total Fall Aid Recipients	24,688	6,483	31,171
Percentage of Students Who Received Aid	72.3%	66.8%	71.1%
RBHS	Undergraduate	Graduate	Total
Total Aid Disbursed	\$28,699,326	\$147,768,789	\$176,468,115
Average Award	\$16,932	\$46,323	\$36,124
Total Fall 2022 Enrollment	2,203	4,584	6,787
Total Fall Aid Recipients	1,657	3,190	4,847

# Student Aid Five Year Historical Summary

(in millions)

	<u>2018-19</u>	<u>2019-20</u>	<u>2020-21</u>	<u>2021-22</u>	<u>2022-23</u>
Grants & Scholarships					
Institutional Funds	\$208.6	\$214.7	\$200.2	\$203.2	\$270.9
State Funds	121.4	120.4	121.4	115.8	145.3
External Funds	7.8	11.0	9.6	10.1	20.1
Federal Funds	94.1	113.3	128.1	173.8	89.0
Total Grants & Scholarships	431.9	459.4	459.3	502.8	525.3
Loans					
University Loan Funds	0.7	0.5	0.2	0.2	1.0
State Loan Funds	14.2	13.8	7.0	10.7	8.1
External Funds	66.8	69.8	45.4	61.9	32.2
Federal Loan Funds	442.6	442.3	408.5	419.6	391.3
Total Loans	524.3	526.4	461.1	492.4	432.6
Total Louis	324.3	320.4	401.1	732.7	+32.0
Student Employment					
Federal Work Study	7.1	7.4	3.5	4.4	4.4
University Student Payroll	87.0	78.5	69.3	78.9	90.0
Total Student Employment	94.1	85.9	72.8	83.3	94.4
Total Student Aid	\$1,050.3	\$1,071.7	\$993.2	\$1,078.5	\$1,052.3



## UNIVERSITY-WIDE undergraduate & graduate

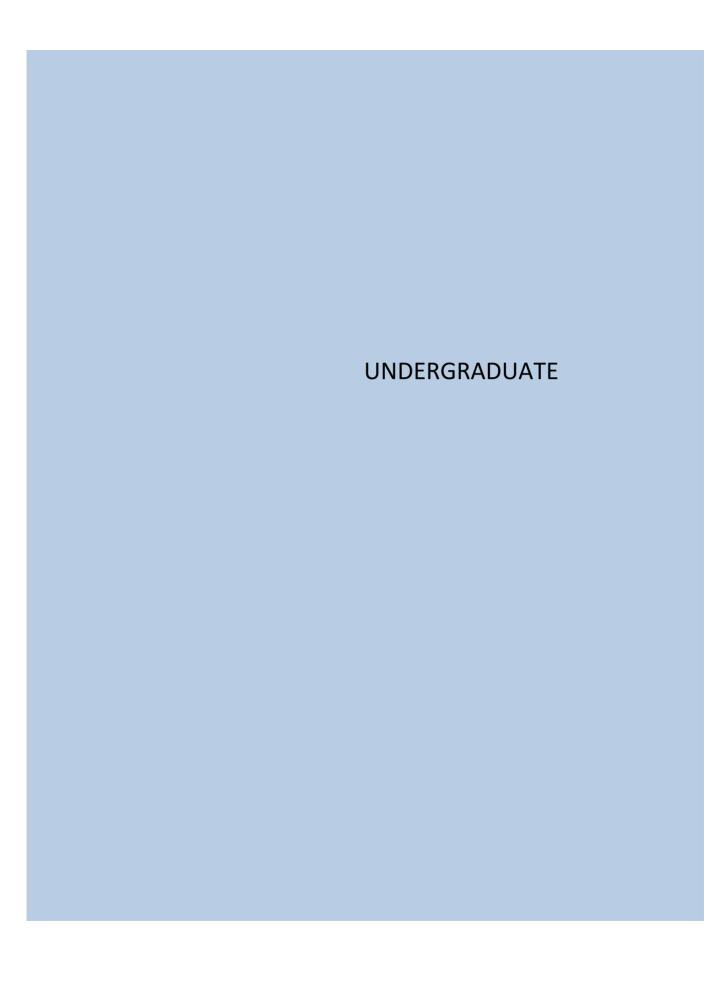
	AY	2022	A	AY2023
Need Based	#	\$	#	\$
Need Based Grant Aid				
Federal Need Based Grants	18,310	95,309,928	16,175	88,951,899
NJ State Grants	15,347	115,768,035	14,681	117,977,671
Garden State Guarantee			4,344	27,352,165
Scarlet Promise Grant	10,676	33,769,348	9,288	34,009,344
Institutional Need Based Grants & Scholarships	9,167	33,843,736	8,759	44,750,445
RU-N to the TOP	619	4,156,211	1,010	6,031,941
Bridging the Gap	420	2,323,291	546	3,378,300
Scarlet Guarantee			4,998	37,939,811
Need Based Grant Aid Total	27,003	285,170,549	28,162	360,391,576
Federal Need Based Loans	_		_	
Federal Need Based Loans	16,952	75,808,693	14,185	63,559,937
Federal Need Based Loans Total	16,952	75,808,693	14,185	63,559,937
Student Employment	_		_	
Federal Work Study	3,599	4,390,385	2,321	4,435,475
Student Employment Total	3,599	4,390,385	2,321	4,435,475
Need Based Total	32,230	365,369,627	29,944	428,386,988
Non Need Based	_		_	
Non Need-Based Grants & Scholarships				
Presidential-Tuition	197	2,920,581	137	2,121,347
Presidential-Room & Board	193	2,435,489	134	1,684,276
James Dickson Carr Scholarship	793	7,765,135	597	5,862,481
Scarlet Scholarship	751	2,751,614	543	1,947,500
Trustee Scholarship	751	9,919,718	422	5,511,060
Henry Rutgers Scholarship	277	1,641,600	186	1,107,000
Camden Merit Scholarships	2,214	12,713,071	2,017	12,187,080
Athletic	586	17,791,889	667	22,090,459
Other Non Need Based Grants & Scholarships	3,464	30,819,990	5,008	36,959,232
Tuition Remission	3,915	40,344,979	4,672	55,343,270
External Scholarships	2,243	10,053,573	2,948	20,111,780
Federal HEERF Grants	38,442	78,465,507		
Non Need-Based Grants & Scholarships Total	45,337	217,623,146	15,777	164,925,485
Non Need Based Loans				
Federal Non Need Based Loans	25,554	343,822,797	21,528	327,806,885
NJ CLASS	628	10,670,744	514	8,076,427
Rutgers University Loan Program	36	182,118	106	956,448
Private Loans	3,488 _	61,933,860	2,074	32,156,670
Non Need Based Loans Total	27,025	416,609,519	22,410	368,996,430
Student Employment				
Rutgers University Student Employment	10,006	78,915,538	10,931	89,992,865
Total Student Employment	10,006	78,915,538	10,931	89,992,865
Non Need Based Total	51,239	713,148,203	37,599	623,914,780
Grand Total	53,537	1,078,517,830	51,783	1,052,301,768

### UNIVERSITY-WIDE UNDERGRADUATE

	AY2	022	A'	Y2023
Need Based	#	\$	#	\$
Need Based Grant Aid				
Federal Need Based Grants	18,108	94,805,493	16,135	88,789,802
NJ State Grants	14,995	114,514,528	14,330	116,727,719
Garden State Guarantee			4,344	27,352,165
Scarlet Promise Grant	10,549	33,312,014	9,145	33,408,625
Institutional Need Based Grants & Scholarships	6,566	21,054,649	5,941	28,371,562
RU-N to the TOP	619	4,156,211	1,010	6,031,941
Bridging the Gap	420	2,323,291	546	3,378,300
Scarlet Guarantee			4,998	37,939,811
Need Based Grant Aid Total	23,873	270,166,186	24,962	341,999,925
Federal Need Based Loans	_		_	
Federal Need Based Loans	16,805	72,107,062	14,045	60,211,529
Federal Need Based Loans Total	16,805	72,107,062	14,045	60,211,529
Student Employment	_		_	
Federal Work Study	3,270	3,786,380	2,222	4,276,568
Student Employment Total	3,270	3,786,380	2,222	4,276,568
Need Based Total	28,848	346,059,628	28,794	406,488,022
Non Need Based	_	_		_
Non Need-Based Grants & Scholarships				
Presidential-Tuition	197	2,920,581	137	2,121,347
Presidential-Room & Board	193	2,435,489	134	1,684,276
James Dickson Carr Scholarship	793	7,765,135	597	5,862,481
Scarlet Scholarship	751	2,751,614	543	1,947,500
Trustee Scholarship	751	9,919,718	422	5,511,060
Henry Rutgers Scholarship	277	1,641,600	186	1,107,000
Camden Merit Scholarships	2,188	12,452,631	1,965	11,621,496
Athletic	501	14,981,059	570	18,761,811
Other Non Need Based Grants & Scholarships	1,654	8,132,738	3,071	14,634,190
Tuition Remission	494	6,465,769	1,606	20,493,962
External Scholarships	2,038	8,579,936	2,422	14,151,375
Federal HEERF Grants	28,917	62,379,115	_	
Non Need-Based Grants & Scholarships Total	32,398	140,425,385	10,247	97,896,498
Non Need Based Loans				
Federal Non Need Based Loans	17,791	100,633,385	14,202	92,423,351
NJ CLASS	593	10,018,862	490	7,562,772
Rutgers University Loan Program	30	144,205	83	657,365
Private Loans	2,932	48,984,207	1,833	27,874,643
Non Need Based Loans Total	18,937	159,780,659	14,990	128,518,131
Student Employment				
Rutgers University Student Employment	6,409	15,250,449	7,306	19,593,885
Total Student Employment	6,409	15,250,449	7,306	19,593,885
Non Need Based Total	38,723	315,456,493	24,887	246,008,514
Grand Total	40,082	661,516,121	37,935	652,496,536

## UNIVERSITY-WIDE GRADUATE

	AY2	.022	AY2	2023
Need Based	#	\$	#	\$
Need Based Grant Aid				
Federal Need Based Grants	203	504,435	40	162,097
NJ State Grants	353	1,253,507	357	1,249,952
Scarlet Promise Grant	127	457,334	148	600,719
Institutional Need Based Grants & Scholarships	2,604	12,789,087	2,820	16,378,883
Need Based Grant Aid Total	3,141	15,004,363	3,225	18,391,651
Federal Need Based Loans	_	_		_
Federal Need Based Loans	147	3,701,631	140	3,348,408
Federal Need Based Loans Total	147	3,701,631	140	3,348,408
Student Employment	_		_	
Federal Work Study	329	604,005	99	158,907
Student Employment Total	329	604,005	99	158,907
Need Based Total	3,396	19,309,999	3,292	21,898,966
Non Need Based	_		_	
Non Need-Based Grants & Scholarships				
Camden Merit Scholarships	27	260,440	52	565,584
Athletic	91	2,810,830	104	3,328,648
Other Non Need Based Grants & Scholarships	1,810	22,687,252	1,938	22,325,042
Tuition Remission	3,135	33,879,210	3,067	34,849,308
External Scholarships	205	1,473,637	526	5,960,405
Federal HEERF Grants	9,526	16,086,392	0 _	0
Non Need-Based Grants & Scholarships Total	13,248	77,197,761	5,540	67,028,987
Non Need Based Loans				
Federal Non Need Based Loans	7,776	243,189,412	7,342	235,383,534
NJ CLASS	35	651,882	24	513,655
Rutgers University Loan Program	6	37,913	25	299,083
Private Loans	556 _	12,949,653	242	4,282,027
Non Need Based Loans Total	8,101	256,828,860	7,443	240,478,299
Student Employment				
Rutgers University Student Employment	3,597	63,665,089	3,625	70,398,980
Total Student Employment	3,597	63,665,089	3,625	70,398,980
Non Need Based Total	15,724	397,691,710	12,746	377,906,266
Grand Total	16,667 =	417,001,709	13,924	399,805,232




	AY2022		AY2023	
Need Based	#	\$	#	\$
Need Based Grant Aid				
Federal Need Based Grants	2,428	12,217,743	1,925	10,052,351
NJ State Grants	1,805	12,502,502	1,606	11,599,382
Garden State Guarantee			597	4,055,679
Scarlet Promise Grant	1,339	4,486,058	1,140	4,449,572
Institutional Need Based Grants & Scholarships	667	2,125,642	555	2,000,374
Bridging the Gap	420	2,323,291	546	3,378,300
Need Based Grant Aid Total	3,188	33,655,236	2,879	35,535,658
Federal Need Based Loans		_	_	_
Federal Need Based Loans	2,251	9,437,991	1,661	6,978,069
Federal Need Based Loans Total	2,251	9,437,991	1,661	6,978,069
Student Employment				
Federal Work Study	358	220,448	119	166,497
Student Employment Total	358	220,448	119	166,497
Need Based Total	3,686	43,313,675	3,259	42,680,224
Non Need Based				
Non Need-Based Grants & Scholarships				
Camden Merit Scholarships	2,188	12,452,631	1,965	11,621,496
Other Non Need Based Grants & Scholarships	202	1,170,247	241	1,423,504
Tuition Remission	97	1,181,296	135	1,698,490
External Scholarships	294	1,358,934	212	1,476,018
Federal HEERF Grants	3,587	7,744,319	_	
Non Need-Based Grants & Scholarships Total	4,186 _	23,907,427	2,285	16,219,508
Non Need Based Loans				
Federal Non Need Based Loans	2,348	12,065,902	1,643	9,205,242
NJ CLASS	41	600,387	28	339,044
Rutgers University Loan Program			20	174,403
Private Loans	364 _	4,763,267	216	2,565,955
Non Need Based Loans Total	2,484	17,429,556	1,730	12,284,644
Student Employment				
Rutgers University Student Employment	399 _	985,178	402	1,558,580
Total Student Employment	399 _	985,178	402	1,558,580
Non Need Based Total	4,614	42,322,161	3,355	30,062,732
Grand Total	4,727	85,635,836	4,215	72,742,956

	AY2022		AY2023	
Need Based	#	\$	#	\$
Need Based Grant Aid				
Federal Need Based Grants	5,119	25,524,049	4,207	22,607,250
NJ State Grants	4,095	30,835,123	3,849	30,599,190
Garden State Guarantee			1,228	7,265,685
Scarlet Promise Grant	2,441	6,879,356	1,887	6,387,269
Institutional Need Based Grants & Scholarships	1,655	6,997,828	953	5,301,108
RU-N to the TOP	619	4,156,211	1,010	6,031,941
Need Based Grant Aid Total	6,354	74,392,567	5,669	78,192,443
Federal Need Based Loans	_		· <u> </u>	_
Federal Need Based Loans	2,618	10,916,226	2,043	8,358,475
Federal Need Based Loans Total	2,618	10,916,226	2,043	8,358,475
Student Employment	_		_	_
Federal Work Study	649	705,935	372	876,810
Student Employment Total	649	705,935	372	876,810
Need Based Total	6,721	86,014,728	6,037	87,427,728
Non Need Based				
Non Need-Based Grants & Scholarships				
Presidential-Tuition	6	81,132	7	134,995
Presidential-Room & Board	6	76,430	5	65,238
James Dickson Carr Scholarship	73	723,534	63	618,532
Other Non Need Based Grants & Scholarships	494	1,995,938	705	3,959,361
Tuition Remission	106	1,247,378	241	2,717,633
External Scholarships	248	1,164,296	350	2,096,560
Federal HEERF Grants	7,276	18,240,484	_	
Non Need-Based Grants & Scholarships Total	7,346	23,529,192	1,251	9,592,319
Non Need Based Loans				
Federal Non Need Based Loans	2,412	10,854,544	1,644	7,827,206
NJ CLASS	18	249,807	14	172,653
Rutgers University Loan Program	7	37,817	23	115,911
Private Loans	286	3,846,533	164	2,114,461
Non Need Based Loans Total	2,557	14,988,701	1,729	10,230,231
Student Employment				
Rutgers University Student Employment	705	2,063,605	799	2,710,511
Total Student Employment	705	2,063,605	799	2,710,511
Non Need Based Total	7,818	40,581,498	3,038	22,533,061
Grand Total	8,146	126,596,226	6,807 =	109,960,789

	AY2022		AY2023	
Need Based	#	\$	#	\$
Need Based Grant Aid				
Federal Need Based Grants	9,858	53,077,242	9,356	52,451,756
NJ State Grants	8,569	66,325,839	8,374	69,887,338
Garden State Guarantee			2,367	15,103,187
Scarlet Promise Grant	6,371	20,610,082	5,748	21,069,252
Institutional Need Based Grants & Scholarships	3,954	11,298,518	4,113	20,011,483
Scarlet Guarantee			4,686	35,715,909
Need Based Grant Aid Total	13,394	151,311,681	15,475	214,238,925
Federal Need Based Loans	_		_	
Federal Need Based Loans	11,013	47,378,218	9,502	41,277,210
Federal Need Based Loans Total	11,013	47,378,218	9,502	41,277,210
Student Employment	_		_	
Federal Work Study	2,108	2,675,590	1,630	3,049,272
Student Employment Total	2,108	2,675,590	1,630	3,049,272
Need Based Total	17,119	201,365,489	18,213	258,565,407
Non Need Based	_	_	_	_
Non Need-Based Grants & Scholarships				
Presidential-Tuition	178	2,639,049	117	1,783,752
Presidential-Room & Board	176	2,214,150	116	1,452,838
James Dickson Carr Scholarship	693	6,766,601	521	5,113,949
Scarlet Scholarship	678	2,477,614	499	1,795,250
Trustee Scholarship	689	9,098,218	389	5,073,060
Henry Rutgers Scholarship	246	1,455,600	168	999,000
Athletic	498	14,923,455	568	18,740,274
Other Non Need Based Grants & Scholarships	915	4,741,624	2,070	8,855,429
Tuition Remission	273	3,771,755	1,172	15,226,220
External Scholarships	1,361	5,748,810	1,708	10,087,869
Federal HEERF Grants	16,707	33,526,624		
Non Need-Based Grants & Scholarships Total	19,377	87,363,500	6,380	69,127,641
Non Need Based Loans				
Federal Non Need Based Loans	12,075	71,256,231	10,074	69,672,659
NJ CLASS	504	8,628,269	418	6,606,041
Rutgers University Loan Program	20	86,388	32	300,290
Private Loans	2,104	37,263,748	1,358	21,758,142
Non Need Based Loans Total	12,887	117,234,636	10,659	98,337,132
Student Employment				
Rutgers University Student Employment	5,152	12,006,343	5,944	15,063,284
Total Student Employment	5,152	12,006,343	5,944	15,063,284
Non Need Based Total	24,515	216,604,479	17,348	182,528,057
Grand Total	25,399	417,969,968	25,312	441,093,464

AY2022 AY2023	
Need Based # \$ #	\$
Need Based Grant Aid	
Federal Need Based Grants 758 3,986,459 659 3,	678,445
NJ State Grants 569 4,851,064 548 4,	641,809
	927,614
Scarlet Promise Grant 409 1,336,518 390 1,	502,532
Institutional Need Based Grants & Scholarships 294 632,661 320 1,	058,597
Scarlet Guarantee 315 2,	223,902
Need Based Grant Aid Total 998 10,806,702 1,013 14,	032,899
Federal Need Based Loans	
Federal Need Based Loans 955 4,374,627 847 3,	597,775
	597,775
Student Employment	,
Federal Work Study 158 184,407 101	183,988
Student Employment Total 158 184,407 101	183,988
Need Based Total 1,394 15,365,736 1,364 17,	814,662
Non Need Based	
Non Need-Based Grants & Scholarships	
Presidential-Tuition 13 200,400 13	202,600
Presidential-Room & Board 11 144,909 13	166,200
James Dickson Carr Scholarship 28 275,000 13	130,000
Scarlet Scholarship 73 274,000 44	152,250
Trustee Scholarship 62 821,500 33	438,000
Henry Rutgers Scholarship 31 186,000 18	108,000
Athletic 3 57,604 2	21,537
Other Non Need Based Grants & Scholarships 43 224,929 91	395,896
Tuition Remission 19 265,340 58	851,619
External Scholarships 136 307,896 152	490,928
Federal HEERF Grants 1,3482,867,688	
Non Need-Based Grants & Scholarships Total 1,495 5,625,266 373 2,	957,030
Non Need Based Loans	
Federal Non Need Based Loans 994 6,456,708 852 5,	718,244
NJ CLASS 30 540,399 31	445,034
Rutgers University Loan Program 3 20,000 8	66,761
Private Loans 1843,110,659_ 961,	436,085
Non Need Based Loans Total 1,047 10,127,766 885 7,	666,124
Student Employment	
Rutgers University Student Employment 153195,323 161	261,510
Total Student Employment 153 195,323 161	261,510
Non Need Based Total 1,823 15,948,355 1,192 10,	884,664
Grand Total         1,894         31,314,091         1,695         28,	699,326



## CAMDEN GRADUATE


	AY2022		AY2023	
Need Based	#	\$	#	\$
Need Based Grant Aid				
Federal Need Based Grants	47	115,969		
NJ State Grants	1	1,550	3	8,500
Scarlet Promise Grant	11	25,950	25	124,403
Institutional Need Based Grants & Scholarships	453 _	2,298,424	476	2,676,826
Need Based Grant Aid Total	487	2,441,893	495	2,809,729
Federal Need Based Loans	_	_	_	
Federal Need Based Loans	1 _	56	_	
Federal Need Based Loans Total	1	56		
Student Employment		_		
Federal Work Study	135 _	89,289	38 _	66,512
Student Employment Total	135	89,289	38	66,512
Need Based Total	560	2,531,238	508	2,876,241
Non Need Based				
Non Need-Based Grants & Scholarships				
Camden Merit Scholarships	27	260,440	52	565,584
Other Non Need Based Grants & Scholarships	464	6,603,266	457	6,215,126
Tuition Remission	143	1,784,344	161	2,062,667
External Scholarships	68	691,249	75	683,109
Federal HEERF Grants	930	1,550,196	_	
Non Need-Based Grants & Scholarships Total	1,250	10,889,495	808	9,526,486
Non Need Based Loans		_		
Federal Non Need Based Loans	861	20,648,882	843	21,115,093
NJ CLASS	3	54,805	4	74,850
Rutgers University Loan Program			8	69,386
Private Loans	58	957,448	56	810,573
Non Need Based Loans Total	887	21,661,135	866	22,069,902
Student Employment		_		
Rutgers University Student Employment	255 _	3,187,287	295	3,893,542
Total Student Employment	255	3,187,287	295	3,893,542
Non Need Based Total	1,491	35,737,917	1,476	35,489,930
Grand Total	1,585	38,269,155	1,661	38,366,171

## NEWARK GRADUATE

	AY20	022	AY	2023
Need Based	#	\$	#	\$
Need Based Grant Aid				
Federal Need Based Grants	70	239,114	4	21,000
NJ State Grants	11	26,350	9	23,800
Scarlet Promise Grant	3	11,500	11	57,309
Institutional Need Based Grants & Scholarships	486	2,724,443	407	2,595,433
Need Based Grant Aid Total	559	3,001,407	421	2,697,542
Student Employment		_	_	
Federal Work Study	45	35,861	53	69,313
Student Employment Total	45	35,861	53	69,313
Need Based Total	598	3,037,268	425	2,766,855
Non Need Based		_		
Non Need-Based Grants & Scholarships				
Athletic	21	475,254	22	661,937
Other Non Need Based Grants & Scholarships	712	10,070,375	767	10,926,783
Tuition Remission	572	6,187,886	519	5,763,785
External Scholarships	26	136,074	127	1,600,548
Federal HEERF Grants	1,555	2,441,920	_	
Non Need-Based Grants & Scholarships Total	2,358	19,311,509	1,410	18,953,053
Non Need Based Loans		_		
Federal Non Need Based Loans	1,220	29,348,565	1,116	27,839,818
NJ CLASS	4	75,036	4	113,703
Rutgers University Loan Program	4	28,919	8	109,925
Private Loans	141 _	3,216,095	69	1,331,654
Non Need Based Loans Total	1,307	32,668,615	1,147	29,395,100
Student Employment				
Rutgers University Student Employment	603	9,491,283	587	9,947,922
Total Student Employment	603	9,491,283	587	9,947,922
Non Need Based Total	2,826	61,471,407	2,275	58,296,075
Grand Total	3,040	64,508,675	2,468	61,062,930

	AY2022		AY2023	
Need Based	#	\$	#	\$
Need Based Grant Aid				
Federal Need Based Grants	38	74,024	28	107,674
NJ State Grants	57	185,684	43	152,426
Scarlet Promise Grant	48	174,527	76	278,710
Institutional Need Based Grants & Scholarships	1,378	6,049,230	1,675	9,284,254
Need Based Grant Aid Total	1,472	6,483,465	1,763	9,823,064
Federal Need Based Loans	_		_	_
Federal Need Based Loans	30	98,080	16	66,097
Federal Need Based Loans Total	30	98,080	16	66,097
Student Employment				
Federal Work Study	_		8	23,082
Student Employment Total			8	23,082
Need Based Total	1,501	6,581,545	1,779	9,912,243
Non Need Based	·		_	_
Non Need-Based Grants & Scholarships				
Athletic	72	2,335,576	77	2,507,817
Other Non Need Based Grants & Scholarships	165	728,376	166	707,359
Tuition Remission	2,420	25,906,980	2,387	27,022,856
External Scholarships	71	355,172	238	1,975,967
Federal HEERF Grants	3,804	6,035,012	_	
Non Need-Based Grants & Scholarships Total	6,305	35,361,116	2,767	32,213,999
Non Need Based Loans				
Federal Non Need Based Loans	2,644	54,513,511	2,535	52,622,341
NJ CLASS	9	141,397	7	107,215
Rutgers University Loan Program	2	8,994	10	119,772
Private Loans	203	3,319,424	77	1,101,506
Non Need Based Loans Total	2,772	57,983,326	2,568	53,950,834
Student Employment				
Rutgers University Student Employment	2,720	50,952,330	2,723	56,530,265
Total Student Employment	2,720	50,952,330	2,723	56,530,265
Non Need Based Total	7,631	144,296,772	5,997	142,695,098
Grand Total	8,183	150,878,317	6,685	152,607,341

	AY2	022	A'	Y2023
Need Based	#	\$	#	\$
Need Based Grant Aid				
Federal Need Based Grants	48	75,328	8	33,423
NJ State Grants	284	1,039,923	302	1,065,226
Scarlet Promise Grant	65	245,357	36	140,297
Institutional Need Based Grants & Scholarships	287	1,716,990	262	1,822,370
Need Based Grant Aid Total	623	3,077,598	546	3,061,316
Federal Need Based Loans	_		_	
Federal Need Based Loans	116	3,603,495	124	3,282,311
Federal Need Based Loans Total	116	3,603,495	124	3,282,311
Student Employment	_	_	_	_
Federal Work Study	149	478,855	_	
Student Employment Total	149	478,855	_	
Need Based Total	737	7,159,948	580	6,343,627
Non Need Based			_	
Non Need-Based Grants & Scholarships				
Athletic			5	158,894
Other Non Need Based Grants & Scholarships	469	5,285,235	548	4,475,774
External Scholarships	40	291,142	86	1,700,781
Federal HEERF Grants	3,237	6,059,264	<u>-</u>	
Non Need-Based Grants & Scholarships Total	3,365	11,635,641	626	6,335,449
Non Need Based Loans				
Federal Non Need Based Loans	3,052	138,678,454	2,854	133,806,282
NJ CLASS	19	380,644	9	217,887
Private Loans	154	5,456,686	41	1,038,294
Non Need Based Loans Total	3,136	144,515,784	2,869	135,062,463
Student Employment				
Rutgers University Student Employment	19	34,189	20	27,250
Total Student Employment	19	34,189	20	27,250
Non Need Based Total	3,808	156,185,614	3,077	141,425,162
Grand Total	3,891	163,345,562	3,190	147,768,789



#### COLLEGE OF ARTS & SCIENCES - CAMDEN (50)

	AY2	023
Need Based	#	\$
Need Based Grant Aid		
Federal Need Based Grants	1,053	5,604,955
NJ State Grants	901	6,574,957
Garden State Guarantee	291	1,882,231
Scarlet Promise Grant	611	2,417,434
Institutional Need Based Grants & Scholarships	324	1,198,415
Bridging the Gap	317	1,832,457
Need Based Grant Aid Total	1,554	19,510,449
Federal Need Based Loans	_	<u> </u>
Federal Need Based Loans	829	3,485,762
Federal Need Based Loans Total	829	3,485,762
Student Employment	_	
Federal Work Study	91 _	123,327
Student Employment Total	229	123,327
Need Based Total	1,684	23,119,538
Non Need Based	_	<u> </u>
Non Need-Based Grants & Scholarships		
Camden Merit Scholarships	1,129	6,602,990
Other Non Need Based Grants & Scholarships	123	631,536
Tuition Remission	94	1,156,435
External Scholarships	102 _	701,613
Non Need-Based Grants & Scholarships Total	1,295	9,092,574
Non Need Based Loans		
Federal Non Need Based Loans	816	4,313,396
NJ CLASS	12	140,189
Rutgers University Loan Program	12	117,089
Private Loans	103 _	1,189,699
Non Need Based Loans Total	863	5,760,373
Student Employment		
Rutgers University Student Employment	283 _	1,038,154
Total Student Employment	283	1,038,154
Non Need Based Total	1,796	15,891,101
Grand Total	2,214	39,010,639

#### SCHOOL OF BUSINESS - CAMDEN (52)

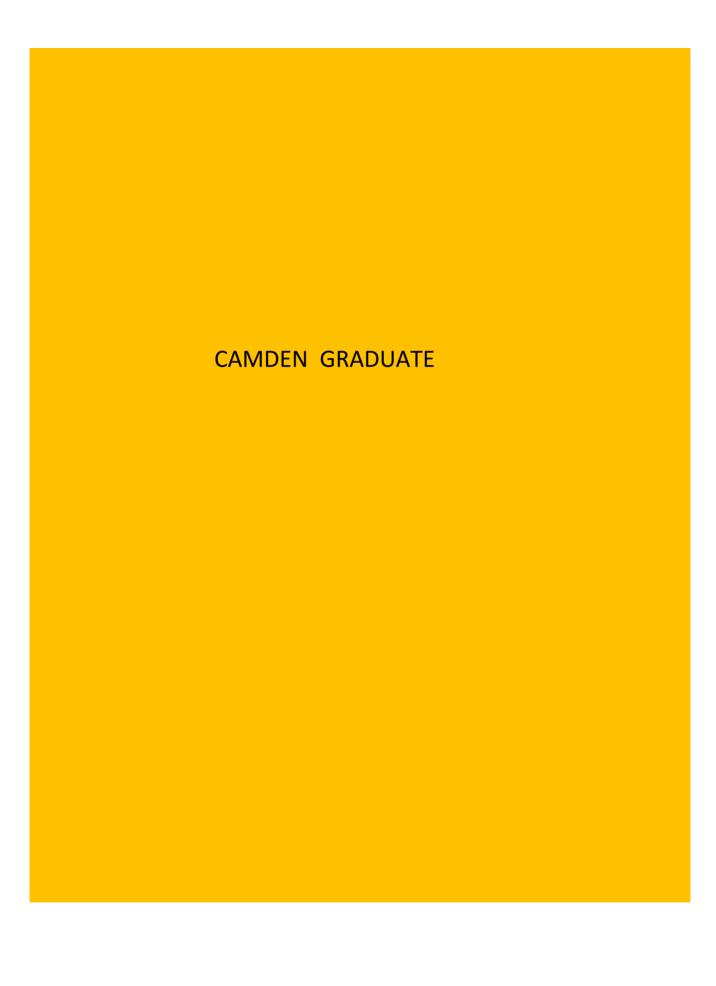
	AY2	023
Need Based	#	\$
Need Based Grant Aid		
Federal Need Based Grants	469	2,469,046
NJ State Grants	373	2,730,024
Garden State Guarantee	133	967,305
Scarlet Promise Grant	277	1,021,375
Institutional Need Based Grants & Scholarships	117	449,143
Bridging the Gap	111	731,478
Need Based Grant Aid Total	713	8,368,371
Federal Need Based Loans	_	
Federal Need Based Loans	374	1,463,209
Federal Need Based Loans Total	374	1,463,209
Student Employment	_	
Federal Work Study	12	18,404
Student Employment Total	12	18,404
Need Based Total	792	9,849,984
Non Need Based	_	
Non Need-Based Grants & Scholarships		
Camden Merit Scholarships	483	2,961,890
Other Non Need Based Grants & Scholarships	57	345,004
Tuition Remission	23	280,527
External Scholarships	52	348,396
Non Need-Based Grants & Scholarships Total	562	3,935,817
Non Need Based Loans		_
Federal Non Need Based Loans	364	2,117,814
NJ CLASS	6	70,004
Rutgers University Loan Program	4	29,163
Private Loans	36	418,908
Non Need Based Loans Total	388	2,635,889
Student Employment		
Rutgers University Student Employment	53	259,196
Total Student Employment	53	259,196
Non Need Based Total	803	6,830,902
Grand Total	1,055	16,680,886

#### SCHOOL OF NURSING - CAMDEN (57)

	AY2	023
Need Based	#	\$
Need Based Grant Aid		
Federal Need Based Grants	295	1,489,518
NJ State Grants	253	1,778,314
Garden State Guarantee	121	844,573
Scarlet Promise Grant	171	771,945
Institutional Need Based Grants & Scholarships	83	212,058
Bridging the Gap	114	785,641
Need Based Grant Aid Total	464	5,882,049
Federal Need Based Loans	_	
Federal Need Based Loans	393	1,774,650
Federal Need Based Loans Total	393	1,774,650
Student Employment	_	
Federal Work Study	16	24,766
Student Employment Total	65 	24,766
Need Based Total	626	7,681,465
Non Need Based	_	
Non Need-Based Grants & Scholarships		
Camden Merit Scholarships	293	1,841,644
Other Non Need Based Grants & Scholarships	33	250,115
Tuition Remission	17	248,628
External Scholarships	53	394,256
Non Need-Based Grants & Scholarships Total	355	2,734,643
Non Need Based Loans	_	_
Federal Non Need Based Loans	401	2,463,399
NJ CLASS	10	128,851
Rutgers University Loan Program	3	19,950
Private Loans	75	916,151
Non Need Based Loans Total	415	3,528,351
Student Employment		
Rutgers University Student Employment	65 _	259,700
Total Student Employment	65	259,700
Non Need Based Total	656	6,522,694
Grand Total	791	14,204,159

#### **UNIVERSITY COLLEGE - CAMDEN (64)**

	AYZ	2023
Need Based	#	\$
Need Based Grant Aid		
Federal Need Based Grants	109	488,832
NJ State Grants	86	516,087
Garden State Guarantee	52	361,570
Scarlet Promise Grant	82	238,818
Institutional Need Based Grants & Scholarships	31	140,758
Bridging the Gap	4	28,724
Need Based Grant Aid Total	159	1,774,789
Federal Need Based Loans		
Federal Need Based Loans	65	254,448
Federal Need Based Loans Total	65	254,448
Need Based Total	168	2,029,237
Non Need Based		
Non Need-Based Grants & Scholarships		
Camden Merit Scholarships	61	214,972
Other Non Need Based Grants & Scholarships	34	196,849
Tuition Remission	1	12,900
External Scholarships	5	31,753
Non Need-Based Grants & Scholarships Total	80	456,474
Non Need Based Loans		
Federal Non Need Based Loans	62	310,633
Rutgers University Loan Program	1	8,201
Private Loans	3	41,197
Non Need Based Loans Total	65	360,031
Student Employment		
Rutgers University Student Employment	1	1,530
Total Student Employment	1	1,530
Non Need Based Total	123	818,035
Grand Total	182	2,847,272



#### SCHOOL OF LAW - CAMDEN (24)

	AY	2023
Need Based	#	\$
Need Based Grant Aid		
Scarlet Promise Grant	1	562
Institutional Need Based Grants & Scholarships	52	215,874
Need Based Grant Aid Total	53	216,436
Student Employment	•	
Federal Work Study	16	29,223
Student Employment Total	16	29,223
Need Based Total	58	245,659
Non Need Based	•	
Non Need-Based Grants & Scholarships		
Other Non Need Based Grants & Scholarships	417	5,763,300
Tuition Remission	1	20,345
External Scholarships	13	91,665
Non Need-Based Grants & Scholarships Total	427	5,875,310
Non Need Based Loans	•	
Federal Non Need Based Loans	361	11,077,594
NJ CLASS	2	43,923
Private Loans	39	668,414
Non Need Based Loans Total	370	11,789,931
Student Employment		_
Rutgers University Student Employment	72	118,895
Total Student Employment	72	118,895
Non Need Based Total	561	17,784,136
Grand Total	567	18,029,795

#### SCHOOL OF BUSINESS - CAMDEN (53)

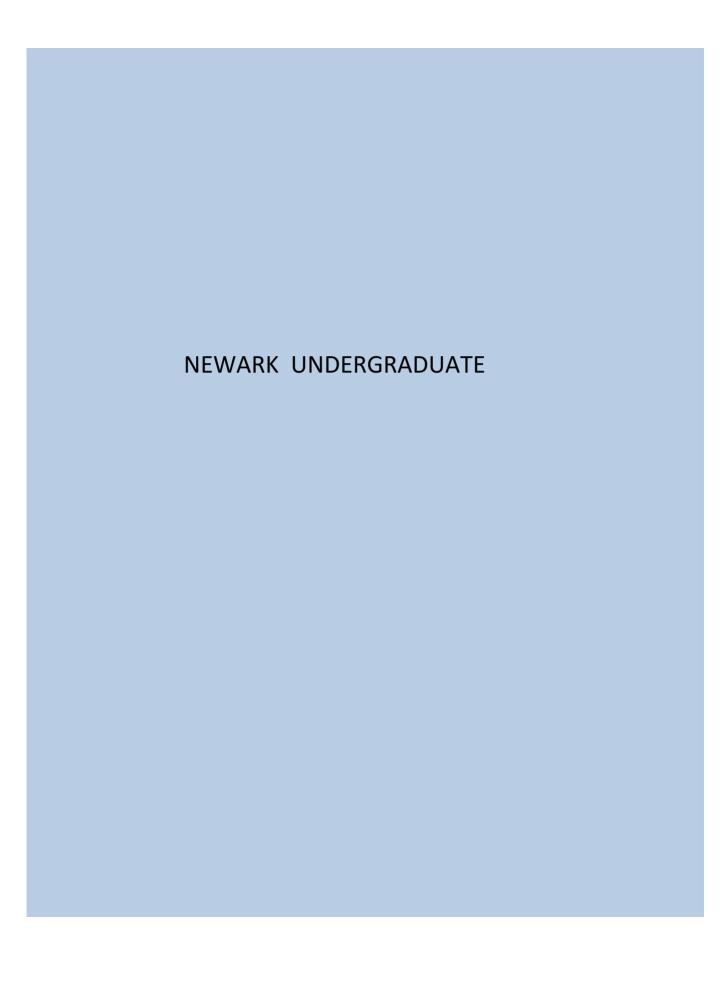
	AY2	2023
Need Based	#	\$
Need Based Grant Aid		
NJ State Grants	1	1,700
Scarlet Promise Grant	5	17,144
Institutional Need Based Grants & Scholarships	62	225,577
Need Based Grant Aid Total	67	244,421
Need Based Total	67	244,421
Non Need Based	_	
Non Need-Based Grants & Scholarships		
Other Non Need Based Grants & Scholarships	20	279,836
Tuition Remission	15	134,589
External Scholarships	35	376,266
Non Need-Based Grants & Scholarships Total	69	790,691
Non Need Based Loans	_	
Federal Non Need Based Loans	230	4,956,485
Rutgers University Loan Program	2	15,733
Private Loans	5	41,374
Non Need Based Loans Total	232	5,013,592
Student Employment	_	
Rutgers University Student Employment	12	62,270
Total Student Employment	12	62,270
Non Need Based Total	296	5,866,553
Grand Total	340	6,110,974

#### GRADUATE SCHOOL - CAMDEN (56)

	AY20	023
Need Based	#	\$
Need Based Grant Aid		
NJ State Grants	2	6,800
Scarlet Promise Grant	19	106,697
Institutional Need Based Grants & Scholarships	310 _	2,029,466
Need Based Grant Aid Total	323	2,142,963
Student Employment		
Federal Work Study	22 _	37,289
Student Employment Total	40	37,289
Need Based Total	331	2,180,252
Non Need Based		
Non Need-Based Grants & Scholarships		
Camden Merit Scholarships	52	565,584
Other Non Need Based Grants & Scholarships	20	171,990
Tuition Remission	141	1,859,223
External Scholarships	8	75,060
Non Need-Based Grants & Scholarships Total	147	2,671,857
Non Need Based Loans	_	
Federal Non Need Based Loans	204	4,159,296
NJ CLASS	2	30,927
Rutgers University Loan Program	5	40,919
Private Loans	11	87,085
Non Need Based Loans Total	214	4,318,227
Student Employment	_	
Rutgers University Student Employment	211 _	3,712,377
Total Student Employment	211	3,712,377
Non Need Based Total	407	10,702,461
Grand Total	508	12,882,713

#### SCHOOL OF NURSING - CAMDEN (58)

	AY20	23
Need Based	#	\$
Need Based Grant Aid		
Institutional Need Based Grants & Scholarships	52	205,909
Need Based Grant Aid Total	52	205,909
Need Based Total	52	205,909
Non Need Based		
Non Need-Based Grants & Scholarships		
Tuition Remission	4	48,510
External Scholarships	19	140,118
Non Need-Based Grants & Scholarships Total	26	188,628
Non Need Based Loans		
Federal Non Need Based Loans	49	921,718
Rutgers University Loan Program	1	12,734
Private Loans	1	13,700
Non Need Based Loans Total	51	948,152
Non Need Based Total	74	1,136,780
Grand Total	108	1,342,689



#### COLLEGE OF ARTS & SCIENCES - NEWARK (21)

	AY2	023
Need Based	#	\$
Need Based Grant Aid		
Federal Need Based Grants	2,215	11,977,605
NJ State Grants	2,079	16,385,356
Garden State Guarantee	589	3,262,157
Scarlet Promise Grant	1,018	3,411,501
Institutional Need Based Grants & Scholarships	496	2,956,750
RU-N to the TOP	550	3,206,694
Need Based Grant Aid Total	2,987	41,200,063
Federal Need Based Loans	_	
Federal Need Based Loans	1,045	4,165,107
Federal Need Based Loans Total	1,045	4,165,107
Student Employment	_	
Federal Work Study	224 _	503,787
Student Employment Total	503	503,787
Need Based Total	3,160	45,868,957
Non Need Based	_	_
Non Need-Based Grants & Scholarships		
Presidential-Tuition	7	134,995
Presidential-Room & Board	5	65,238
James Dickson Carr Scholarship	41	403,532
Other Non Need Based Grants & Scholarships	373	1,885,254
Tuition Remission	142	1,585,771
External Scholarships	178	942,276
Non Need-Based Grants & Scholarships Total	666	5,017,066
Non Need Based Loans		
Federal Non Need Based Loans	811	3,862,710
NJ CLASS	8	94,624
Rutgers University Loan Program	12	66,323
Private Loans	76 _	1,005,872
Non Need Based Loans Total	857 _	5,029,529
Student Employment		
Rutgers University Student Employment	492	1,643,267
Total Student Employment	492 _	1,643,267
Non Need Based Total	1,585	11,689,862
Grand Total	3,580	57,558,819

## RUTGERS BUSINESS SCHOOL (U) - NEWARK (29)

	AY20	023
Need Based	#	\$
Need Based Grant Aid		
Federal Need Based Grants	1,347	7,415,484
NJ State Grants	1,255	10,177,057
Garden State Guarantee	459	2,811,048
Scarlet Promise Grant	576	1,972,968
Institutional Need Based Grants & Scholarships	260	1,337,766
RU-N to the TOP	319	1,858,505
Need Based Grant Aid Total	1,803	25,572,828
Federal Need Based Loans	_	
Federal Need Based Loans	674	2,915,077
Federal Need Based Loans Total	674	2,915,077
Student Employment	_	
Federal Work Study	87	203,047
Student Employment Total	253	203,047
Need Based Total	1,951	28,690,952
Non Need Based	_	_
Non Need-Based Grants & Scholarships		
James Dickson Carr Scholarship	21	205,000
Other Non Need Based Grants & Scholarships	236	1,395,068
Tuition Remission	54	655,007
External Scholarships	132	871,784
Non Need-Based Grants & Scholarships Total	412	3,126,859
Non Need Based Loans	_	_
Federal Non Need Based Loans	558	2,667,847
NJ CLASS	3	43,846
Rutgers University Loan Program	7	30,247
Private Loans	55 _	690,822
Non Need Based Loans Total	578	3,432,762
Student Employment		
Rutgers University Student Employment	199	635,978
Total Student Employment	199	635,978
Non Need Based Total	990	7,195,599
Grand Total	2,194	35,886,551

#### SCHOOL OF PUBLIC AFFAIRS & ADMINISTRATION (U) - NEWARK (40)

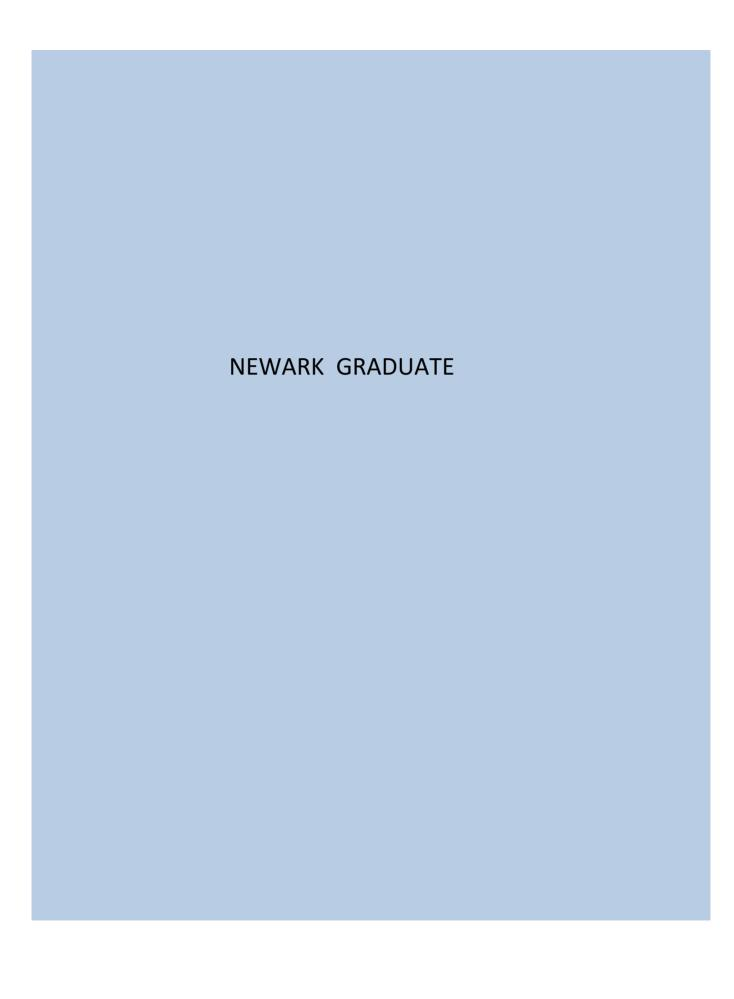
Need Based#\$Need Based Grant AidFederal Need Based Grants92452,030NJ State Grants72555,022Garden State Guarantee21132,652Scarlet Promise Grant53208,502Institutional Need Based Grants & Scholarships23223,457RU-N to the TOP26185,039Need Based Grant Aid Total1281,756,702Federal Need Based LoansFederal Need Based Loans
Federal Need Based Grants       92       452,030         NJ State Grants       72       555,022         Garden State Guarantee       21       132,652         Scarlet Promise Grant       53       208,502         Institutional Need Based Grants & Scholarships       23       223,457         RU-N to the TOP       26       185,039         Need Based Grant Aid Total       128       1,756,702         Federal Need Based Loans
NJ State Grants 72 555,022 Garden State Guarantee 21 132,652 Scarlet Promise Grant 53 208,502 Institutional Need Based Grants & Scholarships 23 223,457 RU-N to the TOP 26 185,039 Need Based Grant Aid Total 128 1,756,702 Federal Need Based Loans
Garden State Guarantee 21 132,652 Scarlet Promise Grant 53 208,502 Institutional Need Based Grants & Scholarships 23 223,457 RU-N to the TOP 26 185,039 Need Based Grant Aid Total 128 1,756,702 Federal Need Based Loans
Scarlet Promise Grant  Institutional Need Based Grants & Scholarships  RU-N to the TOP  Need Based Grant Aid Total  Federal Need Based Loans  208,502  223,457  28 185,039  128 1,756,702
Institutional Need Based Grants & Scholarships  RU-N to the TOP  Need Based Grant Aid Total  Federal Need Based Loans  23 223,457  185,039  1756,702
RU-N to the TOP 26 185,039 Need Based Grant Aid Total 128 1,756,702 Federal Need Based Loans
Need Based Grant Aid Total 128 1,756,702  Federal Need Based Loans
Federal Need Based Loans
Federal Need Based Loans 60 246.176
210/270
Federal Need Based Loans Total 60 246,176
Student Employment
Federal Work Study 12 30,777
Student Employment Total 19 30,777
Need Based Total 132 2,033,655
Non Need Based
Non Need-Based Grants & Scholarships
Other Non Need Based Grants & Scholarships 20 123,462
Tuition Remission 8 88,632
External Scholarships 9 66,914
Non Need-Based Grants & Scholarships Total 37 279,008
Non Need Based Loans
Federal Non Need Based Loans 52 267,344
Rutgers University Loan Program 2 8,741
Private Loans 3 55,953
Non Need Based Loans Total 52 332,038
Student Employment
Rutgers University Student Employment 19 87,649
Total Student Employment 19 87,649
Non Need Based Total 88 698,695
<b>Grand Total</b> 152 2,732,350

#### SCHOOL OF CRIMINAL JUSTICE (U) - NEWARK (47)

	AY2023	
Need Based	#	\$
Need Based Grant Aid		
Federal Need Based Grants	458	2,287,998
NJ State Grants	382	2,940,501
Garden State Guarantee	122	763,325
Scarlet Promise Grant	219	703,172
Institutional Need Based Grants & Scholarships	155	684,054
RU-N to the TOP	96	567,467
Need Based Grant Aid Total	634	7,946,517
Federal Need Based Loans		_
Federal Need Based Loans	201	791,950
Federal Need Based Loans Total	201	791,950
Student Employment		
Federal Work Study	37	108,516
Student Employment Total	91 _	108,516
Need Based Total	667	8,846,983
Non Need Based		
Non Need-Based Grants & Scholarships		
Other Non Need Based Grants & Scholarships	60	359,837
Tuition Remission	30	342,459
External Scholarships	25	187,070
Non Need-Based Grants & Scholarships Total	109	889,366
Non Need Based Loans		
Federal Non Need Based Loans	173	797,398
NJ CLASS	3	34,183
Rutgers University Loan Program	2	10,600
Private Loans	28 _	346,814
Non Need Based Loans Total	190 _	1,188,995
Student Employment		
Rutgers University Student Employment	69 _	272,787
Total Student Employment	69	272,787
Non Need Based Total	297	2,351,148
Grand Total	741	11,198,131

#### **UNIVERSITY COLLEGE - NEWARK (62)**

	AY2023	
Need Based	#	\$
Need Based Grant Aid		
Federal Need Based Grants	98	474,133
NJ State Grants	87	541,254
Garden State Guarantee	37	296,503
Scarlet Promise Grant	30	91,126
Institutional Need Based Grants & Scholarships	19	99,081
RU-N to the TOP	30	214,236
Need Based Grant Aid Total	153	1,716,333
Federal Need Based Loans	_	
Federal Need Based Loans	63	240,165
Federal Need Based Loans Total	63	240,165
Student Employment	_	
Federal Work Study	12	30,683
Student Employment Total	4	30,683
Need Based Total	163	1,987,181
Non Need Based	_	_
Non Need-Based Grants & Scholarships		
James Dickson Carr Scholarship	1	10,000
Other Non Need Based Grants & Scholarships	36	195,740
Tuition Remission	7	45 <i>,</i> 764
External Scholarships	6	28,516
Non Need-Based Grants & Scholarships Total	47	280,020
Non Need Based Loans		
Federal Non Need Based Loans	50	231,907
Private Loans	2	15,000
Non Need Based Loans Total	52	246,907
Student Employment		
Rutgers University Student Employment	20	70,829
Total Student Employment	20	70,829
Non Need Based Total	98	597,756
Grand Total	186	2,584,937



#### SCHOOL OF PUBLIC AFFAIRS & ADMINISTRATION (G) - NEWARK (20)

	AY2023	
Need Based	#	\$
Need Based Grant Aid		
NJ State Grants	2	5,100
Scarlet Promise Grant	6	28,095
Institutional Need Based Grants & Scholarships	16	141,896
Need Based Grant Aid Total	22	175,091
Student Employment	_	
Federal Work Study	1 _	2,000
Student Employment Total	1	2,000
Need Based Total	22	177,091
Non Need Based		
Non Need-Based Grants & Scholarships		
Other Non Need Based Grants & Scholarships	9	70,327
Tuition Remission	31	322,778
External Scholarships	12 _	78,111
Non Need-Based Grants & Scholarships Total	50	471,216
Non Need Based Loans	_	
Federal Non Need Based Loans	132	2,590,321
Rutgers University Loan Program	1	4,000
Private Loans	3 _	42,200
Non Need Based Loans Total	133	2,636,521
Student Employment		
Rutgers University Student Employment	18 _	114,790
Total Student Employment	18 _	114,790
Non Need Based Total	174	3,222,527
Grand Total	183	3,399,618

# RUTGERS BUSINESS SCHOOL (G) - NEWARK (22)

	AY2023	
Need Based	#	\$
Need Based Grant Aid		
NJ State Grants	1	1,700
Scarlet Promise Grant	2	17,159
Institutional Need Based Grants & Scholarships	177 _	1,021,280
Need Based Grant Aid Total	180	1,040,139
Student Employment	_	_
Federal Work Study	1 _	774
Student Employment Total	1	774
Need Based Total	180	1,040,913
Non Need Based	_	_
Non Need-Based Grants & Scholarships		
Athletic	22	661,937
Other Non Need Based Grants & Scholarships	86	876,259
Tuition Remission	123	1,358,269
External Scholarships	85	1,135,112
Non Need-Based Grants & Scholarships Total	312	4,031,577
Non Need Based Loans	_	
Federal Non Need Based Loans	383	8,713,712
NJ CLASS	2	94,654
Rutgers University Loan Program	5	94,220
Private Loans	24	573,326
Non Need Based Loans Total	397	9,475,912
Student Employment	_	_
Rutgers University Student Employment	110 _	333,174
Total Student Employment	110	333,174
Non Need Based Total	714	13,840,663
Grand Total	824	14,881,576

# **RUTGERS LAW SCHOOL - NEWARK (23)**

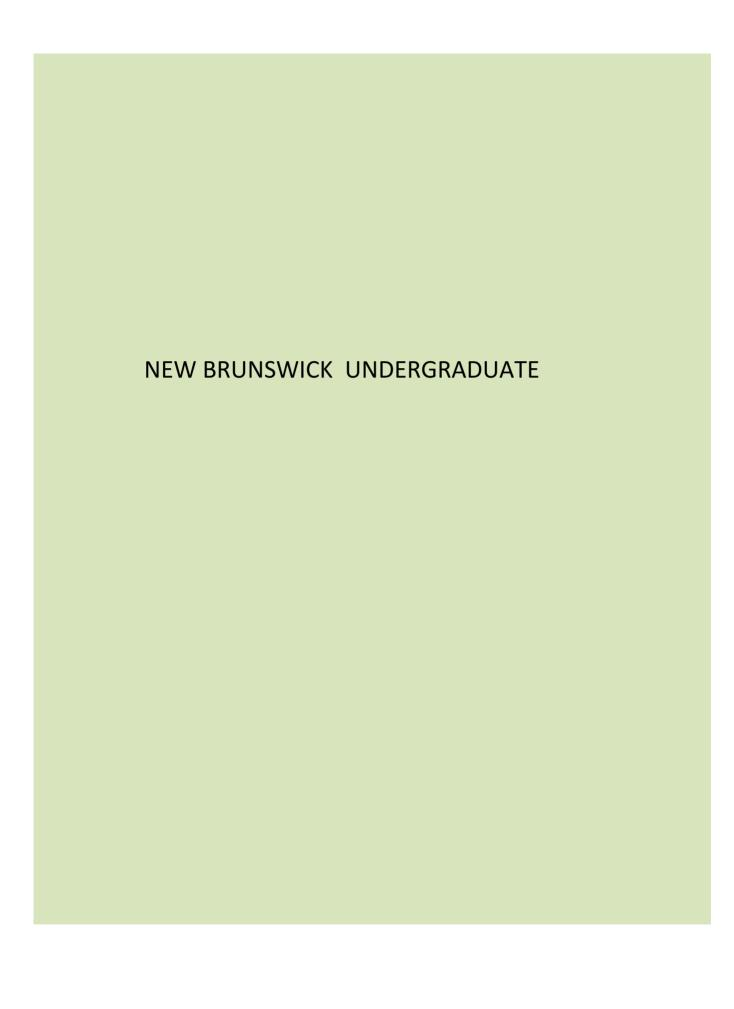
	AY2	023
Need Based	#	\$
Need Based Grant Aid		
Federal Need Based Grants	1	4,000
NJ State Grants	4	11,900
Scarlet Promise Grant	2	10,055
Institutional Need Based Grants & Scholarships	58 _	373,114
Need Based Grant Aid Total	61	399,069
Student Employment		
Federal Work Study	49 _	64,108
Student Employment Total	4	64,108
Need Based Total	65 _	463,177
Non Need Based		
Non Need-Based Grants & Scholarships		
Other Non Need Based Grants & Scholarships	657	9,879,163
Tuition Remission	17	220,981
External Scholarships	20 _	306,419
Non Need-Based Grants & Scholarships Total	680	10,406,563
Non Need Based Loans		
Federal Non Need Based Loans	488	14,107,132
NJ CLASS	1	2,695
Rutgers University Loan Program	1	2,155
Private Loans	35 _	596,513
Non Need Based Loans Total	500 _	14,708,495
Student Employment		
Rutgers University Student Employment	95 _	146,814
Total Student Employment	95 _	146,814
Non Need Based Total	808 _	25,261,872
Grand Total	810 _	25,725,049

## **GRADUATE SCHOOL - NEWARK (26)**

	AY2023	
Need Based	#	\$
Need Based Grant Aid		
Federal Need Based Grants	3	17,000
NJ State Grants	1	1,700
Scarlet Promise Grant	1	2,000
Institutional Need Based Grants & Scholarships	139	1,026,363
Need Based Grant Aid Total	141	1,047,063
Student Employment		
Federal Work Study	2	2,430
Student Employment Total	2	2,430
Need Based Total	141	1,049,493
Non Need Based	_	_
Non Need-Based Grants & Scholarships		
Other Non Need Based Grants & Scholarships	9	77,149
Tuition Remission	346	3,847,735
External Scholarships	8	47,853
Non Need-Based Grants & Scholarships Total	359	3,972,737
Non Need Based Loans	_	
Federal Non Need Based Loans	84	1,864,977
NJ CLASS	1	16,354
Rutgers University Loan Program	1	9,550
Private Loans	6	99,615
Non Need Based Loans Total	88	1,990,496
Student Employment	_	_
Rutgers University Student Employment	357	9,316,386
Total Student Employment	357	9,316,386
Non Need Based Total	542	15,279,619
Grand Total	609	16,329,112

# SCHOOL OF CRIMINAL JUSTICE (G) - NEWARK (27)

Need Based Grant Aid           NJ State Grants         1         3,400           Institutional Need Based Grants & Scholarships         17         32,780           Need Based Grant Aid Total         17         36,180           Need Based Total         17         36,180           Non Need Based         17         36,180           Non Need Based Grants & Scholarships         5         23,885           Tuition Remission         2         14,022           External Scholarships         2         33,053           Non Need-Based Grants & Scholarships Total         9         70,960           Non Need Based Loans         30         563,676           Private Loans         1         20,000           Non Need Based Loans Total         30         583,676           Student Employment         7         36,758           Total Student Employment         7         36,758           Non Need Based Total         39         691,394           Grand Total         44         727,574		AY2	023
NJ State Grants 1 3,400 Institutional Need Based Grants & Scholarships 17 32,780 Need Based Grant Aid Total 17 36,180 Need Based Total 17 36,180 Non Need Based Non Need-Based Grants & Scholarships Other Non Need Based Grants & Scholarships Other Non Need Based Grants & Scholarships 6 23,885 Tuition Remission 2 14,022 External Scholarships 2 33,053 Non Need-Based Grants & Scholarships Total 9 70,960 Non Need Based Loans Federal Non Need Based Loans Federal Non Need Based Loans 1 20,000 Non Need Based Loans Total 30 583,676 Student Employment Rutgers University Student Employment 7 36,758 Total Student Employment 7 36,758 Non Need Based Total 39 691,394	Need Based	#	\$
Institutional Need Based Grants & Scholarships1732,780Need Based Grant Aid Total1736,180Need Based Total1736,180Non Need BasedNon Need Based Grants & ScholarshipsOther Non Need Based Grants & Scholarships623,885Tuition Remission214,022External Scholarships233,053Non Need-Based Grants & Scholarships Total970,960Non Need Based Loans30563,676Private Loans120,000Non Need Based Loans Total30583,676Student Employment736,758Total Student Employment736,758Non Need Based Total39691,394	Need Based Grant Aid		
Need Based Grant Aid Total1736,180Need Based Total1736,180Non Need BasedNon Need-Based Grants & Scholarships8Other Non Need Based Grants & Scholarships623,885Tuition Remission214,022External Scholarships233,053Non Need-Based Grants & Scholarships Total970,960Non Need Based Loans30563,676Private Loans120,000Non Need Based Loans Total30583,676Student Employment736,758Total Student Employment736,758Total Student Employment736,758Non Need Based Total39691,394	NJ State Grants	1	3,400
Need Based Total1736,180Non Need-BasedNon Need-Based Grants & Scholarships623,885Other Non Need Based Grants & Scholarships623,885Tuition Remission214,022External Scholarships233,053Non Need-Based Grants & Scholarships Total970,960Non Need Based Loans30563,676Private Loans120,000Non Need Based Loans Total30583,676Student Employment736,758Total Student Employment736,758Non Need Based Total39691,394	Institutional Need Based Grants & Scholarships	17 _	32,780
Non Need BasedNon Need-Based Grants & ScholarshipsOther Non Need Based Grants & Scholarships623,885Tuition Remission214,022External Scholarships233,053Non Need-Based Grants & Scholarships Total970,960Non Need Based Loans30563,676Private Loans120,000Non Need Based Loans Total30583,676Student Employment356,758Total Student Employment736,758Non Need Based Total39691,394	Need Based Grant Aid Total	17	36,180
Non Need-Based Grants & Scholarships Other Non Need Based Grants & Scholarships Tuition Remission External Scholarships Other-Based Grants & Scholarships External Scholarships Other-Based Grants & Scholarships Total Other-Based Grants & Scholarsh	Need Based Total	17	36,180
Other Non Need Based Grants & Scholarships Tuition Remission 2 14,022 External Scholarships 2 33,053 Non Need-Based Grants & Scholarships Total 9 70,960 Non Need Based Loans Federal Non Need Based Loans 7 1 20,000 Non Need Based Loans Total 8 30 563,676 Private Loans 1 20,000 Non Need Based Loans Total 8 30 583,676 Student Employment Rutgers University Student Employment 7 36,758 Total Student Employment 7 36,758 Non Need Based Total 3 9 691,394	Non Need Based		_
Tuition Remission214,022External Scholarships233,053Non Need-Based Grants & Scholarships Total970,960Non Need Based Loans30563,676Private Loans120,000Non Need Based Loans Total30583,676Student Employment736,758Total Student Employment736,758Non Need Based Total39691,394	Non Need-Based Grants & Scholarships		
External Scholarships 2 33,053 Non Need-Based Grants & Scholarships Total 9 70,960 Non Need Based Loans Federal Non Need Based Loans 30 563,676 Private Loans 1 20,000 Non Need Based Loans Total 30 583,676 Student Employment Rutgers University Student Employment 7 36,758 Total Student Employment 7 36,758 Non Need Based Total 39 691,394	Other Non Need Based Grants & Scholarships	6	23,885
Non Need-Based Grants & Scholarships Total970,960Non Need Based Loans30563,676Federal Non Need Based Loans120,000Private Loans120,000Non Need Based Loans Total30583,676Student Employment736,758Total Student Employment736,758Non Need Based Total39691,394	Tuition Remission	2	14,022
Non Need Based LoansFederal Non Need Based Loans30563,676Private Loans120,000Non Need Based Loans Total30583,676Student Employment736,758Total Student Employment736,758Non Need Based Total39691,394	External Scholarships	2 _	33,053
Federal Non Need Based Loans       30       563,676         Private Loans       1       20,000         Non Need Based Loans Total       30       583,676         Student Employment       7       36,758         Rutgers University Student Employment       7       36,758         Total Student Employment       7       36,758         Non Need Based Total       39       691,394	Non Need-Based Grants & Scholarships Total	9	70,960
Private Loans         1         20,000           Non Need Based Loans Total         30         583,676           Student Employment         7         36,758           Rutgers University Student Employment         7         36,758           Total Student Employment         7         36,758           Non Need Based Total         39         691,394	Non Need Based Loans	_	_
Non Need Based Loans Total 30 583,676  Student Employment  Rutgers University Student Employment 7 36,758  Total Student Employment 7 36,758  Non Need Based Total 39 691,394	Federal Non Need Based Loans	30	563,676
Student EmploymentRutgers University Student Employment736,758Total Student Employment736,758Non Need Based Total39691,394	Private Loans	1 _	20,000
Rutgers University Student Employment 7 36,758 Total Student Employment 7 36,758 Non Need Based Total 39 691,394	Non Need Based Loans Total	30	583,676
Total Student Employment736,758Non Need Based Total39691,394	Student Employment	_	_
Non Need Based Total 39 691,394	Rutgers University Student Employment	7 _	36,758
	Total Student Employment	7	36,758
<b>Grand Total</b> 44 727,574	Non Need Based Total	39	691,394
	Grand Total	44	727,574



### SCHOOL OF ARTS & SCIENCES - NEW BRUNSWICK (01)

	AY2023	
Need Based	#	\$
Need Based Grant Aid		
Federal Need Based Grants	5,964	33,552,082
NJ State Grants	5,343	44,032,366
Garden State Guarantee	1,447	8,914,180
Scarlet Promise Grant	3,631	13,205,069
Institutional Need Based Grants & Scholarships	2,256	11,062,062
Scarlet Guarantee	2,911	20,974,531
Need Based Grant Aid Total	9,471	131,740,290
Federal Need Based Loans	_	
Federal Need Based Loans	5,849	25,186,480
Federal Need Based Loans Total	5,849	25,186,480
Student Employment	_	
Federal Work Study	1,074	2,049,771
Student Employment Total	1,903	2,049,771
Need Based Total	11,132	158,976,541
Non Need Based	_	
Non Need-Based Grants & Scholarships		
Presidential-Tuition	31	465,564
Presidential-Room & Board	30	365,956
James Dickson Carr Scholarship	282	2,755,000
Scarlet Scholarship	132	446,200
Trustee Scholarship	169	2,214,500
Henry Rutgers Scholarship	88	519,000
Athletic	427	14,016,527
Other Non Need Based Grants & Scholarships	1,146	4,504,383
Tuition Remission	690	8,703,471
External Scholarships	1,018	6,169,090
Non Need-Based Grants & Scholarships Total	3,548	40,159,691
Non Need Based Loans		
Federal Non Need Based Loans	6,164	42,613,260
NJ CLASS	237	3,661,919
Rutgers University Loan Program	18	172,909
Private Loans	810 _	12,798,758
Non Need Based Loans Total	6,516	59,246,846
Student Employment		
Rutgers University Student Employment	3,521	9,178,394
Total Student Employment	3,521	9,178,394
Non Need Based Total	10,335	108,584,931
Grand Total	15,280	267,561,472

	AY2	2023
Need Based	#	\$
Need Based Grant Aid		
Federal Need Based Grants	210	1,100,442
NJ State Grants	177	1,371,911
Garden State Guarantee	51	250,432
Scarlet Promise Grant	138	572,202
Institutional Need Based Grants & Scholarships	305	1,810,856
Scarlet Guarantee	118	814,073
Need Based Grant Aid Total	484	5,919,916
Federal Need Based Loans	<u>-</u>	
Federal Need Based Loans	279	1,207,547
Federal Need Based Loans Total	279	1,207,547
Student Employment	_	
Federal Work Study	48	74,652
Student Employment Total	73	74,652
Need Based Total	556	7,202,115
Non Need Based		
Non Need-Based Grants & Scholarships		
James Dickson Carr Scholarship	57	556,000
Scarlet Scholarship	99	435,300
Trustee Scholarship	30	409,000
Henry Rutgers Scholarship	1	6,000
Athletic	1	1,058
Other Non Need Based Grants & Scholarships	104	540,838
Tuition Remission	48	681,318
External Scholarships	57	334,377
Non Need-Based Grants & Scholarships Total	336	2,963,891
Non Need Based Loans		
Federal Non Need Based Loans	330	2,921,521
NJ CLASS	18	319,283
Rutgers University Loan Program	1	8,000
Private Loans	55	1,075,610
Non Need Based Loans Total	355	4,324,414
Student Employment		
Rutgers University Student Employment	235	467,986
Total Student Employment	235	467,986
Non Need Based Total	647	7,756,291
Grand Total	813	14,958,406

Need Based#\$Need Based Grant AidFederal Need Based Grants62321,769NJ State Grants49396,091Garden State Guarantee30206,342Scarlet Promise Grant33137,531Institutional Need Based Grants & Scholarships1132,592Scarlet Guarantee22131,714Need Based Grant Aid Total931,226,039Federal Need Based Loans
Federal Need Based Grants       62       321,769         NJ State Grants       49       396,091         Garden State Guarantee       30       206,342         Scarlet Promise Grant       33       137,531         Institutional Need Based Grants & Scholarships       11       32,592         Scarlet Guarantee       22       131,714         Need Based Grant Aid Total       93       1,226,039
NJ State Grants 49 396,091 Garden State Guarantee 30 206,342 Scarlet Promise Grant 33 137,531 Institutional Need Based Grants & Scholarships 11 32,592 Scarlet Guarantee 22 131,714 Need Based Grant Aid Total 93 1,226,039
Garden State Guarantee30206,342Scarlet Promise Grant33137,531Institutional Need Based Grants & Scholarships1132,592Scarlet Guarantee22131,714Need Based Grant Aid Total931,226,039
Scarlet Promise Grant33137,531Institutional Need Based Grants & Scholarships1132,592Scarlet Guarantee22131,714Need Based Grant Aid Total931,226,039
Institutional Need Based Grants & Scholarships Scarlet Guarantee Need Based Grant Aid Total 11 32,592 22 131,714 93 1,226,039
Scarlet Guarantee22131,714Need Based Grant Aid Total931,226,039
Need Based Grant Aid Total 93 1,226,039
Federal Need Based Loans
Federal Need Based Loans 66 277,167_
Federal Need Based Loans Total 66 277,167
Student Employment
Federal Work Study 21,744
Student Employment Total 9 1,744
<b>Need Based Total</b> 115 1,504,950
Non Need Based
Non Need-Based Grants & Scholarships
Athletic 3 97,680
Other Non Need Based Grants & Scholarships 13 85,716
Tuition Remission 5 42,506
External Scholarships 6 38,599
Non Need-Based Grants & Scholarships Total 25264,501
Non Need Based Loans
Federal Non Need Based Loans 59 443,253
NJ CLASS 1 14,124
Private Loans 5 <u>82,819</u>
Non Need Based Loans Total 61 540,196
Student Employment
Rutgers University Student Employment 13 82,032
Total Student Employment 13 82,032
Non Need Based Total 87 886,729
Grand Total 141 2,391,679

	AY20	023
Need Based	#	\$
Need Based Grant Aid		-
Federal Need Based Grants	953	5,463,198
NJ State Grants	869	7,513,798
Garden State Guarantee	206	1,453,097
Scarlet Promise Grant	586	2,211,906
Institutional Need Based Grants & Scholarships	528	1,562,338
Scarlet Guarantee	464	4,039,587
Need Based Grant Aid Total	1,642	22,243,924
Federal Need Based Loans	_	
Federal Need Based Loans	999	4,284,376
Federal Need Based Loans Total	999	4,284,376
Student Employment	_	
Federal Work Study	193	327,601
Student Employment Total	323	327,601
Need Based Total	1,906	26,855,901
Non Need Based	_	
Non Need-Based Grants & Scholarships		
Presidential-Tuition	18	272,850
Presidential-Room & Board	18	215,359
James Dickson Carr Scholarship	64	630,000
Scarlet Scholarship	15	54,000
Trustee Scholarship	40	500,000
Henry Rutgers Scholarship	14	84,000
Athletic	35	1,060,474
Other Non Need Based Grants & Scholarships	323	825,152
Tuition Remission	142	1,980,898
External Scholarships	142 _	876,323
Non Need-Based Grants & Scholarships Total	709	6,499,056
Non Need Based Loans		
Federal Non Need Based Loans	1,032	7,152,296
NJ CLASS	41	607,511
Rutgers University Loan Program	9	82,504
Private Loans	168	2,787,337
Non Need Based Loans Total	1,110	10,629,648
Student Employment		
Rutgers University Student Employment	655	1,578,487
Total Student Employment	655	1,578,487
Non Need Based Total	1,794	18,707,191
Grand Total	2,557	45,563,092


### SCHOOL OF ENGINEERING - NEW BRUNSWICK (14)

	AY20	023
Need Based	#	\$
Need Based Grant Aid		
Federal Need Based Grants	925	5,132,265
NJ State Grants	876	7,570,129
Garden State Guarantee	272	1,807,823
Scarlet Promise Grant	605	2,104,144
Institutional Need Based Grants & Scholarships	557	2,659,733
Scarlet Guarantee	525	4,669,056
Need Based Grant Aid Total	1,718	23,943,150
Federal Need Based Loans		
Federal Need Based Loans	1,066	4,758,222
Federal Need Based Loans Total	1,066	4,758,222
Student Employment		
Federal Work Study	130	256,200
Student Employment Total	287	256,200
Need Based Total	2,052	28,957,572
Non Need Based		
Non Need-Based Grants & Scholarships		
Presidential-Tuition	24	364,738
Presidential-Room & Board	24	305,838
James Dickson Carr Scholarship	74	732,949
Scarlet Scholarship	125	418,250
Trustee Scholarship	62	819,060
Henry Rutgers Scholarship	22	132,000
Athletic	13	213,373
Other Non Need Based Grants & Scholarships	246	1,372,884
Tuition Remission	130	1,861,178
External Scholarships	253	1,401,379
Non Need-Based Grants & Scholarships Total	818	7,621,649
Non Need Based Loans	_	_
Federal Non Need Based Loans	1,122	7,551,105
NJ CLASS	57	917,875
Rutgers University Loan Program	3	22,429
Private Loans	153	2,278,974
Non Need Based Loans Total	1,180	10,770,383
Student Employment		
Rutgers University Student Employment	726	1,849,236
Total Student Employment	726	1,849,236
Non Need Based Total	2,030	20,241,268
Grand Total	2,938	49,198,840

## **RUTGERS BUSINESS SCHOOL - NEW BRUNSWICK (33)**

	AY2023	
Need Based	#	\$
Need Based Grant Aid		
Federal Need Based Grants	1,163	6,498,932
NJ State Grants	1,034	8,710,285
Garden State Guarantee	334	2,255,813
Scarlet Promise Grant	722	2,699,768
Institutional Need Based Grants & Scholarships	447	2,843,437
Scarlet Guarantee	629	4,845,555
Need Based Grant Aid Total	1,979	27,853,790
Federal Need Based Loans		_
Federal Need Based Loans	1,170	5,190,552
Federal Need Based Loans Total	1,170	5,190,552
Student Employment		
Federal Work Study	183 _	339,305
Student Employment Total	382	339,305
Need Based Total	2,360	33,383,647
Non Need Based		
Non Need-Based Grants & Scholarships		
Presidential-Tuition	44	680,600
Presidential-Room & Board	44	565,685
James Dickson Carr Scholarship	44	440,000
Scarlet Scholarship	128	441,500
Trustee Scholarship	88	1,130,500
Henry Rutgers Scholarship	43	258,000
Athletic	62	1,932,612
Other Non Need Based Grants & Scholarships	225	1,406,715
Tuition Remission	135	1,789,799
External Scholarships	220 _	1,156,753
Non Need-Based Grants & Scholarships Total	877 _	9,802,164
Non Need Based Loans		
Federal Non Need Based Loans	1,297	8,488,663
NJ CLASS	62	1,034,541
Private Loans	164 _	2,686,469
Non Need Based Loans Total	1,365 _	12,209,673
Student Employment		
Rutgers University Student Employment	788 _	1,897,556
Total Student Employment	788 _	1,897,556
Non Need Based Total	2,328 _	23,909,393
Grand Total	3,450	57,293,040

	AY2	023
Need Based	#	\$
Need Based Grant Aid		
Federal Need Based Grants	92	383,068
NJ State Grants	47	292,758
Garden State Guarantee	27	215,500
Scarlet Promise Grant	43	138,632
Institutional Need Based Grants & Scholarships	15	40,465
Scarlet Guarantee	35	241,393
Need Based Grant Aid Total	134	1,311,816
Federal Need Based Loans	_	
Federal Need Based Loans	88	372,866
Federal Need Based Loans Total	88	372,866
Need Based Total	162	1,684,682
Non Need Based	_	
Non Need-Based Grants & Scholarships		
Athletic	33	1,418,550
Other Non Need Based Grants & Scholarships	17	119,741
Tuition Remission	23	167,050
External Scholarships	16	111,348
Non Need-Based Grants & Scholarships Total	82	1,816,689
Non Need Based Loans	_	_
Federal Non Need Based Loans	87	502,561
NJ CLASS	2	50,788
Rutgers University Loan Program	1	14,448
Private Loans	4 _	48,175
Non Need Based Loans Total	91	615,972
Student Employment	_	_
Rutgers University Student Employment	6	9,593
Total Student Employment	6	9,593
Non Need Based Total	165	2,442,254
Grand Total	220	4,126,936



## MASON GROSS SCHOOL OF THE ARTS (G) - NEW BRUNSWICK (8)

	AY2	023
Need Based	#	\$
Need Based Grant Aid		
Federal Need Based Grants	1	2,000
Scarlet Promise Grant	1	12,908
Institutional Need Based Grants & Scholarships	105	1,355,680
Need Based Grant Aid Total	106	1,370,588
Need Based Total	106	1,370,588
Non Need Based	_	
Non Need-Based Grants & Scholarships		
Athletic	1	68,131
Other Non Need Based Grants & Scholarships	9	34,270
Tuition Remission	1	19,389
External Scholarships	3	30,551
Non Need-Based Grants & Scholarships Total	15	152,341
Non Need Based Loans	_	
Federal Non Need Based Loans	33	737,152
Non Need Based Loans Total	33	737,152
Student Employment	_	_
Rutgers University Student Employment	11 _	25,306
Total Student Employment	11	25,306
Non Need Based Total	49	914,799
Grand Total	122	2,285,387

## GRADUATE SCHOOL OF EDUCATION - NEW BRUNSWICK (15)

	AY2023	
Need Based	#	\$
Need Based Grant Aid		
Federal Need Based Grants	4	18,000
NJ State Grants	3	10,200
Scarlet Promise Grant	17	71,619
Institutional Need Based Grants & Scholarships	136	606,637
Need Based Grant Aid Total	150	706,456
Federal Need Based Loans		
Federal Need Based Loans	16	66,097
Federal Need Based Loans Total	16	66,097
Need Based Total	166	772,553
Non Need Based		
Non Need-Based Grants & Scholarships		
Athletic	13	334,811
Other Non Need Based Grants & Scholarships	7	16,656
Tuition Remission	110	766,867
External Scholarships	18	124,106
Non Need-Based Grants & Scholarships Total	231	1,242,440
Non Need Based Loans		
Federal Non Need Based Loans	236	4,508,882
NJ CLASS	1	9,278
Private Loans	12	152,752
Non Need Based Loans Total	237	4,670,912
Student Employment		
Rutgers University Student Employment	51	337,165
Total Student Employment	51	337,165
Non Need Based Total	464	6,250,517
Grand Total	567	7,023,070

## SCHOOL OF GRADUATE STUDIES - NEW BRUNSWICK (16)

	AY2023	
Need Based	#	\$
Need Based Grant Aid		
Federal Need Based Grants	15	52,413
NJ State Grants	7	17,000
Scarlet Promise Grant	12	62,941
Institutional Need Based Grants & Scholarships	759 _	2,365,654
Need Based Grant Aid Total	774	2,498,008
Student Employment		
Federal Work Study	6 _	22,559
Student Employment Total	6	22,559
Need Based Total	774 _	2,520,567
Non Need Based		
Non Need-Based Grants & Scholarships		
Athletic	15	565,005
Other Non Need Based Grants & Scholarships	91	218,486
Tuition Remission	2,021	23,149,410
External Scholarships	91 _	907,292
Non Need-Based Grants & Scholarships Total	4,157	24,840,193
Non Need Based Loans		
Federal Non Need Based Loans	488	9,758,411
Rutgers University Loan Program	3	46,807
Private Loans	23	356,937
Non Need Based Loans Total	499	10,162,155
Student Employment		
Rutgers University Student Employment	2,240	53,420,892
Total Student Employment	2,240	53,420,892
Non Need Based Total	5,294	88,423,240
Grand Total	5,544	90,943,807

## SCHOOL OF COMMUNICATION & INFORMATION - NEW BRUNSWICK (17)

	AY2023	
Need Based	#	\$
Need Based Grant Aid		
Federal Need Based Grants	1	4,000
NJ State Grants	5	18,296
Scarlet Promise Grant	6	20,208
Institutional Need Based Grants & Scholarships	56 _	166,485
Need Based Grant Aid Total	67	208,989
Need Based Total	67	208,989
Non Need Based		
Non Need-Based Grants & Scholarships		
Athletic	12	478,908
Other Non Need Based Grants & Scholarships	25	78,219
Tuition Remission	40	323,686
External Scholarships	27 _	196,407
Non Need-Based Grants & Scholarships Total	113	1,077,220
Non Need Based Loans	_	_
Federal Non Need Based Loans	249	4,151,886
Rutgers University Loan Program	2	24,138
Private Loans	4 _	51,768
Non Need Based Loans Total	252	4,227,792
Student Employment		
Rutgers University Student Employment	56 _	278,817
Total Student Employment	56 _	278,817
Non Need Based Total	361	5,583,829
Grand Total	383	5,792,818

	AY2023	
Need Based	#	\$
Need Based Grant Aid		
Federal Need Based Grants	1	5,000
NJ State Grants	1	3,400
Scarlet Promise Grant	2	8,886
Institutional Need Based Grants & Scholarships	143	1,005,852
Need Based Grant Aid Total	144	1,023,138
Need Based Total	144	1,023,138
Non Need Based	_	_
Non Need-Based Grants & Scholarships		
Athletic	11	411,808
Other Non Need Based Grants & Scholarships	14	193,526
Tuition Remission	47	983,328
External Scholarships	7	40,502
Non Need-Based Grants & Scholarships Total	127	1,629,164
Non Need Based Loans	_	_
Federal Non Need Based Loans	133	3,693,213
Private Loans	7	76,602
Non Need Based Loans Total	136	3,769,815
Student Employment	_	_
Rutgers University Student Employment	88	433,575
Total Student Employment	88	433,575
Non Need Based Total	261	5,832,554
Grand Total	312	6,855,692

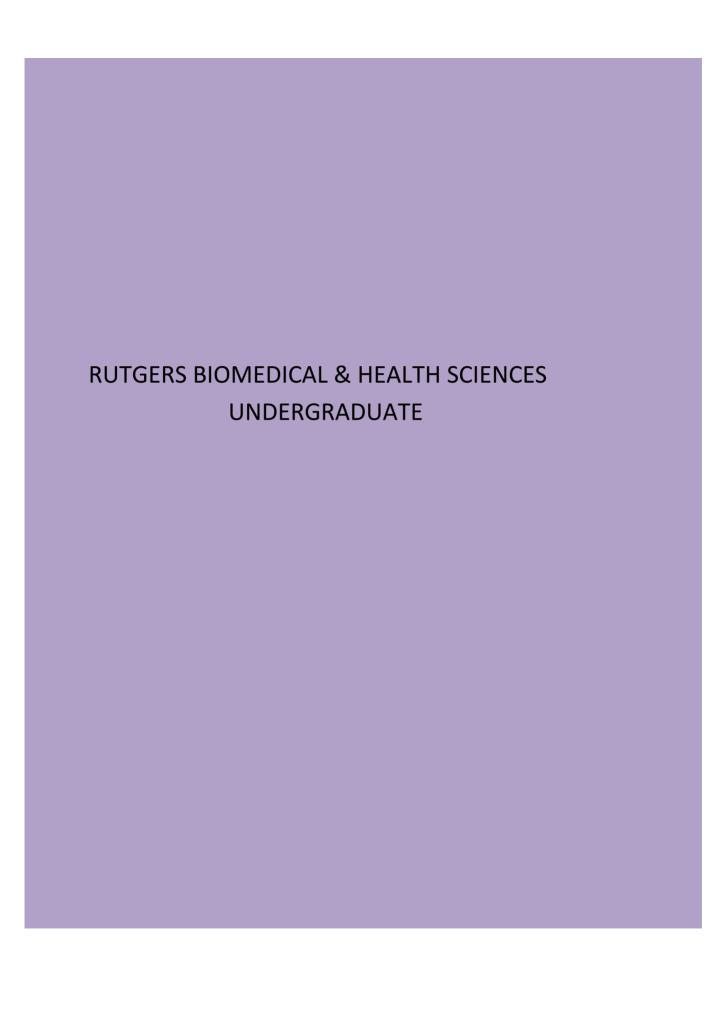
## SCHOOL OF SOCIAL WORK - NEW BRUNSWICK (19)

	AY2023	
Need Based	#	\$
Need Based Grant Aid		
Federal Need Based Grants	5	21,261
NJ State Grants	20	80,784
Scarlet Promise Grant	32	71,272
Institutional Need Based Grants & Scholarships	241 _	834,778
Need Based Grant Aid Total	277	1,008,095
Student Employment		
Federal Work Study	1 _	182
Student Employment Total	1	182
Need Based Total	277	1,008,277
Non Need Based		
Non Need-Based Grants & Scholarships		
Athletic	2	113,737
Other Non Need Based Grants & Scholarships	11	86,000
Tuition Remission	68	812,037
External Scholarships	52 _	352,781
Non Need-Based Grants & Scholarships Total	131 _	1,364,555
Non Need Based Loans		
Federal Non Need Based Loans	1,131	24,612,848
NJ CLASS	4	53,608
Rutgers University Loan Program	3	36,516
Private Loans	24	330,912
Non Need Based Loans Total	1,140	25,033,884
Student Employment		
Rutgers University Student Employment	93	451,588
Total Student Employment	93 _	451,588
Non Need Based Total	1,261	26,850,027
Grand Total	1,307	27,858,304

	AY2023	
Need Based	#	\$
Need Based Grant Aid		
NJ State Grants	4	10,200
Scarlet Promise Grant	4	16,566
Institutional Need Based Grants & Scholarships	169	2,700,956
Need Based Grant Aid Total	174	2,727,722
Student Employment		
Federal Work Study	1 _	341
Student Employment Total	1	341
Need Based Total	174	2,728,063
Non Need Based		
Non Need-Based Grants & Scholarships		
Athletic	1	29,232
Other Non Need Based Grants & Scholarships	1	7,596
Tuition Remission	68	577,126
External Scholarships	18	183,532
Non Need-Based Grants & Scholarships Total	108	797,486
Non Need Based Loans	_	_
Federal Non Need Based Loans	148	2,819,947
NJ CLASS	2	44,329
Rutgers University Loan Program	1	2,687
Private Loans	3 _	44,533
Non Need Based Loans Total	151	2,911,496
Student Employment	_	_
Rutgers University Student Employment	133 _	1,258,038
Total Student Employment	133	1,258,038
Non Need Based Total	296	4,967,020
Grand Total	395	7,695,083

# SCHOOL OF MANAGEMENT & LABOR RELATIONS (G) - NEW BRUNSWICK (38)

	AY2	.023
Need Based	#	\$
Need Based Grant Aid		
Federal Need Based Grants	1	5,000
NJ State Grants	3	12,546
Scarlet Promise Grant	2	14,310
Institutional Need Based Grants & Scholarships	67	248,212
Need Based Grant Aid Total	72	280,068
Need Based Total	72	280,068
Non Need Based	_	_
Non Need-Based Grants & Scholarships		
Athletic	23	506,185
Other Non Need Based Grants & Scholarships	8	72,606
Tuition Remission	32	391,014
External Scholarships	22	140,796
Non Need-Based Grants & Scholarships Total	113	1,110,601
Non Need Based Loans	_	_
Federal Non Need Based Loans	118	2,340,002
Rutgers University Loan Program	1	9,624
Private Loans	5 _	88,002
Non Need Based Loans Total	122	2,437,628
Student Employment	_	
Rutgers University Student Employment	51	324,883
Total Student Employment	51	324,883
Non Need Based Total	241	3,873,112
Grand Total	287	4,153,180



## SCHOOL OF NURSING (U) - RBHS

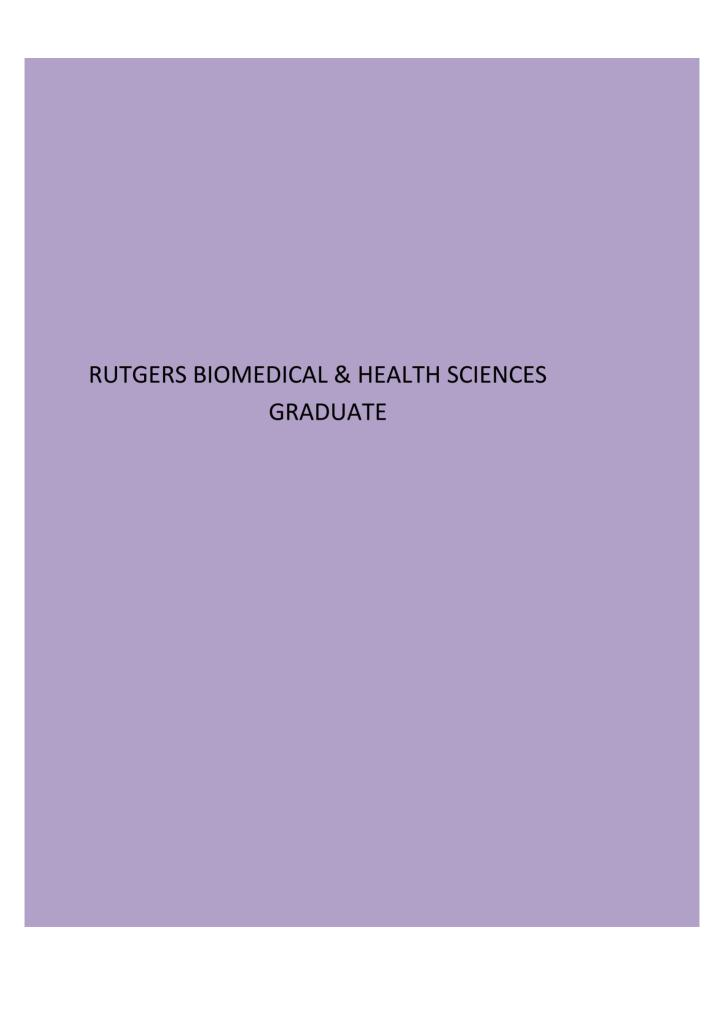
	AY20	023
Need Based	#	\$
Need Based Grant Aid		
Federal Need Based Grants	357	2,046,890
NJ State Grants	308	2,576,655
Garden State Guarantee	79	504,799
Scarlet Promise Grant	226	894,251
Institutional Need Based Grants & Scholarships	163	310,262
Scarlet Guarantee	193	1,383,791
Need Based Grant Aid Total	532	7,716,648
Federal Need Based Loans	_	
Federal Need Based Loans	480	2,073,847
Federal Need Based Loans Total	480	2,073,847
Student Employment	_	
Federal Work Study	60	124,282
Student Employment Total	60	124,282
Need Based Total	755	9,914,777
Non Need Based		_
Non Need-Based Grants & Scholarships		
James Dickson Carr Scholarship	1	10,000
Scarlet Scholarship	4	12,250
Trustee Scholarship	2	26,000
Henry Rutgers Scholarship	1	6,000
Athletic	1	10,000
Other Non Need Based Grants & Scholarships	34	218,570
Tuition Remission	39	559,876
External Scholarships	105	348,479
Non Need-Based Grants & Scholarships Total	179 _	1,191,175
Non Need Based Loans		
Federal Non Need Based Loans	475	2,980,044
NJ CLASS	17	238,603
Rutgers University Loan Program	6	51,761
Private Loans	63	864,364
Non Need Based Loans Total	494	4,134,772
Student Employment		
Rutgers University Student Employment	79 _	157,590
Total Student Employment	79 _	157,590
Non Need Based Total	636	5,483,537
Grand Total	903	15,398,314

## ERNEST MARIO SCHOOL OF PHARMACY (U) - RBHS (30)

	AY2023	
Need Based	#	\$
Need Based Grant Aid		
Federal Need Based Grants	197	1,125,084
NJ State Grants	168	1,603,337
Garden State Guarantee	66	367,495
Scarlet Promise Grant	134	492,031
Institutional Need Based Grants & Scholarships	151	725,224
Scarlet Guarantee	121	840,111
Need Based Grant Aid Total	349	5,153,282
Federal Need Based Loans		_
Federal Need Based Loans	253	1,163,986
Federal Need Based Loans Total	253	1,163,986
Student Employment		
Federal Work Study	41	59,707
Student Employment Total	41	59,707
Need Based Total	434	6,376,975
Non Need Based		
Non Need-Based Grants & Scholarships		
Presidential-Tuition	13	202,600
Presidential-Room & Board	13	166,200
James Dickson Carr Scholarship	12	120,000
Scarlet Scholarship	40	140,000
Trustee Scholarship	31	412,000
Henry Rutgers Scholarship	17	102,000
Athletic	1	11,537
Other Non Need Based Grants & Scholarships	51	153,235
Tuition Remission	19	291,743
External Scholarships	40	111,705
Non Need-Based Grants & Scholarships Total	181	1,711,020
Non Need Based Loans		
Federal Non Need Based Loans	266	2,213,897
NJ CLASS	13	197,711
Rutgers University Loan Program	2	15,000
Private Loans	25	509,193
Non Need Based Loans Total	276	2,935,801
Student Employment		
Rutgers University Student Employment	82	103,920
Total Student Employment	82 _	103,920
Non Need Based Total	430	4,750,741
Grand Total	605	11,127,716

## SCHOOL OF HEALTH PROFESSIONS (U) - RBHS

	AY	2023
Need Based	#	\$
Need Based Grant Aid		
Federal Need Based Grants	105	506,471
NJ State Grants	72	461,817
Garden State Guarantee	6	55,320
Scarlet Promise Grant	30	116,250
Institutional Need Based Grants & Scholarships	6	23,111
Need Based Grant Aid Total	130	1,162,969
Federal Need Based Loans		
Federal Need Based Loans	114	359,942
Federal Need Based Loans Total	114	359,942
Need Based Total	173	1,522,911
Non Need Based		
Non Need-Based Grants & Scholarships		
Other Non Need Based Grants & Scholarships	6	24,091
External Scholarships	7	30,744
Non Need-Based Grants & Scholarships Total	13	54,835
Non Need Based Loans		_
Federal Non Need Based Loans	111	524,303
NJ CLASS	1	8,720
Private Loans	8	62,528
Non Need Based Loans Total	115	595,551
Non Need Based Total	125	650,386
Grand Total	184	2,173,297



# ERNEST MARIO SCHOOL OF PHARMACY (G) - RBHS (31)

	AY2	.023
Need Based	#	\$
Need Based Grant Aid		
Federal Need Based Grants	2	8,582
NJ State Grants	21	140,950
Scarlet Promise Grant	4	17,836
Institutional Need Based Grants & Scholarships	76 _	251,660
Need Based Grant Aid Total	90 _	419,028
Federal Need Based Loans		
Federal Need Based Loans	3 _	13,500
Federal Need Based Loans Total	3	13,500
Need Based Total	91	432,528
Non Need Based	_	
Non Need-Based Grants & Scholarships		
Other Non Need Based Grants & Scholarships	18	52,000
External Scholarships	4 _	18,741
Non Need-Based Grants & Scholarships Total	22	70,741
Non Need Based Loans	_	
Federal Non Need Based Loans	150	3,957,200
NJ CLASS	1	1,558
Private Loans	4 _	35,789
Non Need Based Loans Total	150	3,994,547
Student Employment		
Rutgers University Student Employment	20 _	27,250
Total Student Employment	20	27,250
Non Need Based Total	168	4,092,538
Grand Total	204 _	4,525,066

## SCHOOL OF NURSING (G) - RBHS

	AY2023	
Need Based	#	\$
Need Based Grant Aid		
NJ State Grants	3	13,100
Scarlet Promise Grant	2	5,974
Institutional Need Based Grants & Scholarships	10	25,400
Need Based Grant Aid Total	14	44,474
Need Based Total	14	44,474
Non Need Based		
Non Need-Based Grants & Scholarships		
Other Non Need Based Grants & Scholarships	68	104,867
External Scholarships	13	94,743
Non Need-Based Grants & Scholarships Total	77	199,610
Non Need Based Loans		_
Federal Non Need Based Loans	266	7,711,589
NJ CLASS	1	20,619
Private Loans	6	46,314
Non Need Based Loans Total	272	7,778,522
Non Need Based Total	303	7,978,132
Grand Total	306	8,022,606

## SCHOOL OF HEALTH PROFESSIONS (G) - RBHS

	AY2023	
Need Based	#	\$
Need Based Grant Aid		
Federal Need Based Grants	3	12,000
NJ State Grants	17	77,982
Scarlet Promise Grant	6	27,420
Institutional Need Based Grants & Scholarships	12 _	107,054
Need Based Grant Aid Total	32	224,456
Need Based Total	32	224,456
Non Need Based	_	_
Non Need-Based Grants & Scholarships		
Other Non Need Based Grants & Scholarships	25	119,990
External Scholarships	12 _	223,394
Non Need-Based Grants & Scholarships Total	34	343,384
Non Need Based Loans	_	_
Federal Non Need Based Loans	574	19,112,982
NJ CLASS	3	52,117
Private Loans	13 _	195,071
Non Need Based Loans Total	576	19,360,170
Non Need Based Total	590	19,703,554
Grand Total	593	19,928,010

### **NEW JERSEY MEDICAL SCHOOL - RBHS**

	AY2023	
Need Based	#	\$
Need Based Grant Aid		
NJ State Grants	91	218,000
Scarlet Promise Grant	7	21,565
Institutional Need Based Grants & Scholarships	46	364,382
Need Based Grant Aid Total	131	603,947
Federal Need Based Loans		
Federal Need Based Loans	21	851,531
Federal Need Based Loans Total	21	851,531
Need Based Total	131	1,455,478
Non Need Based		
Non Need-Based Grants & Scholarships		
Other Non Need Based Grants & Scholarships	189	1,467,997
External Scholarships	12	136,114
Non Need-Based Grants & Scholarships Total	199	1,604,111
Non Need Based Loans		_
Federal Non Need Based Loans	473	26,176,145
NJ CLASS	1	18,557
Private Loans	2	127,654
Non Need Based Loans Total	475	26,322,356
Non Need Based Total	523	27,926,467
Grand Total	536	29,381,945

### **RUTGERS SCHOOL OF DENTAL MEDICINE - RBHS**

	AY2023	
Need Based	#	\$
Need Based Grant Aid		
NJ State Grants	66	204,000
Scarlet Promise Grant	2	8,000
Institutional Need Based Grants & Scholarships	25	73,800
Need Based Grant Aid Total	86	285,800
Federal Need Based Loans		
Federal Need Based Loans	20	849,080
Federal Need Based Loans Total	20	849,080
Need Based Total	87	1,134,880
Non Need Based		
Non Need-Based Grants & Scholarships		
Other Non Need Based Grants & Scholarships	33	175,334
External Scholarships	16	830,098
Non Need-Based Grants & Scholarships Total	49	1,005,432
Non Need Based Loans		
Federal Non Need Based Loans	403	36,812,077
NJ CLASS	1	74,993
Private Loans	11	570,114
Non Need Based Loans Total	406	37,457,184
Non Need Based Total	416	38,462,616
Grand Total	418	39,597,496

### ROBERT WOOD JOHNSON MEDICAL SCHOOL - RBHS

	AY2023	
Need Based	#	\$
Need Based Grant Aid		
NJ State Grants	82	305,144
Scarlet Promise Grant	1	577
Institutional Need Based Grants & Scholarships	26	264,983
Need Based Grant Aid Total	104	570,704
Federal Need Based Loans		
Federal Need Based Loans	80	1,568,200
Federal Need Based Loans Total	80	1,568,200
Need Based Total	136	2,138,904
Non Need Based		
Non Need-Based Grants & Scholarships		
Other Non Need Based Grants & Scholarships	159	2,371,270
External Scholarships	10	181,225
Non Need-Based Grants & Scholarships Total	169	2,552,495
Non Need Based Loans		
Federal Non Need Based Loans	462	26,342,469
NJ CLASS	1	33,347
Private Loans	2	38,201
Non Need Based Loans Total	462	26,414,017
Non Need Based Total	498	28,966,512
Grand Total	510	31,105,416

### SCHOOL OF PUBLIC HEALTH - RBHS

	AY2023	
Need Based	#	\$
Need Based Grant Aid		
NJ State Grants	9	40,350
Scarlet Promise Grant	7	25,535
Institutional Need Based Grants & Scholarships	49	363,109
Need Based Grant Aid Total	58	428,994
Need Based Total	58	428,994
Non Need Based	_	_
Non Need-Based Grants & Scholarships		
Athletic	5	158,894
Other Non Need Based Grants & Scholarships	52	174,816
External Scholarships	15 _	133,816
Non Need-Based Grants & Scholarships Total	68	467,526
Non Need Based Loans	_	_
Federal Non Need Based Loans	198	4,826,697
NJ CLASS	1	16,696
Private Loans	3 _	25,151
Non Need Based Loans Total	200	4,868,544
Non Need Based Total	244	5,336,070
Grand Total	270	5,765,064

## SCHOOL OF GRADUATE STUDIES (G) - RBHS

	AY2023	
Need Based	#	\$
Need Based Grant Aid		
Federal Need Based Grants	3	12,841
NJ State Grants	13	65,700
Scarlet Promise Grant	7	33,390
Institutional Need Based Grants & Scholarships	18	371,982
Need Based Grant Aid Total	31	483,913
Need Based Total	31	483,913
Non Need Based		
Non Need-Based Grants & Scholarships		
Other Non Need Based Grants & Scholarships	4	9,500
External Scholarships	4	82,650
Non Need-Based Grants & Scholarships Total	8	92,150
Non Need Based Loans		_
Federal Non Need Based Loans	328	8,867,123
Non Need Based Loans Total	328	8,867,123
Non Need Based Total	335	8,959,273
Grand Total	354	9,443,186